ZANEEN.

PI2 STANDARD RECESSED

A37130	-		-	-
base number	LED	Color	Finishes	Diffuser
	Dimming	Temperature	(Diamond)	Options

1.To build a product code in our configurator select the specify button on the base model # product page

2. To build a manual product code on this datasheet choose from the options listed below in blue font and add the suffix to the base model #

GENERAL

Series: Pi2	
Subseries: Pi2 Standard	
Brand: Prolicht	
Division: Architectural	
Mounting Type: Recessed	
Mounting Location: Ceiling	
Subcategory: Ambient	

Division. Architecturat
Mounting Type: Recessed
Mounting Location: Ceiling
Subcategory: Ambient
PHYSICAL
Shape: Square
Length (mm): 410
Length (in): 16 ½
Width (mm): 410
Width (in): 16 ½
Height (mm): 150
Height (in): $5\frac{7}{8}$
Ceiling Thickness (mm): 10 / 12.5 / 15 / 25 / 30
Ceiling Thickness (in): 3/8 or 1/2 or 9/16 or 1 or 1 3/16
Min. Recessing Depth (mm): 160
Min. Recessing Depth (in): 6 1/16
Light Distribution: Direct
Diffuser: PMMA - Opal or Micro-Prism
Fixture Finish: SSR / BKV / CWI / CRY / HAB / LAG / UFT / ITA / RUA / RUR / MIC / FTG / MYG / TWT / LOD / PUS / FRO / FUP / KIA / POP / BLS / SPG /

MEY / GOH / GUM / CHC / COM / ABZ / JAG / OBR / MOS / ROR Fixture Material: Aluminum

ELECTRICAL

Lamp Type: LED (Zhaga Standard) Input Wattage (W): 12.4 Total Output Wattage (W): 10.8 Dimming: Tri-Mode (Non-Dimming and Phase Dimming (120Vac only) and 0-10V Dimming) Driver Included: Yes Driver Location: Integrated

Driver Type: Constant Current - Universal

Driver Class: Class 2

Input Voltage (V): 120 - 277 Constant Current (MA): 350

Color Temperature (°K): 3000 / 3500 / 4000

Max. Delivered Lumen (lm): 1140 / 1156 / 1180

CRI: >80 CRI Efficiency (%): 0.65


Lamp Life (hrs): 50000


OPTICAL

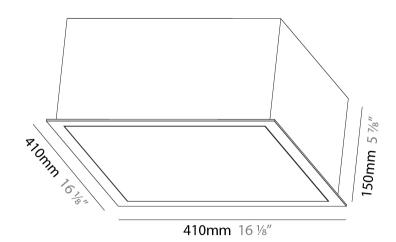
RATINGS AND CERTIFICATIONS

Certified By: Certified for North American Standards

IP rating: IP20















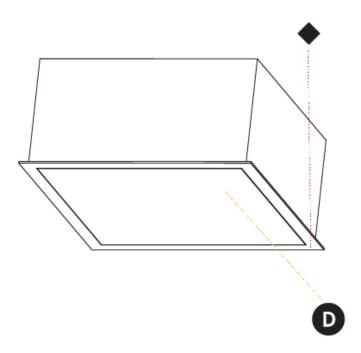




PI2 STANDARD RECESSED

A37130-

PROJECT	
YPE	
SPECIFIER	
QUANTITY	
DATE	





ZANEEN.

PI2 STANDARD RECESSED

Color	Finishes	Diffuser	
	00101	Color Finishes Temperature (Diamond)	

1.To build a product code in our configurator select the specify button on the base model # product page

2. To build a manual product code on this datasheet choose from the options listed below in blue font and add the suffix to the base model #

GENERAL

Series: Pi2	
Subseries: Pi2 Standard	
Brand: Prolicht	
Division: Architectural	
Mounting Type: Recessed	
Mounting Location: Ceiling	
Subcategory: Ambient	

Brand. Fronch
Division: Architectural
Mounting Type: Recessed
Mounting Location: Ceiling
Subcategory: Ambient
PHYSICAL
Shape: Square
Length (mm): 640
Length (in): 25 ³ / ₁₆
Width (mm): 640
Width (in): 25 ³ / ₁₆
Height (mm): 150
Height (in): $5\frac{7}{8}$
Ceiling Thickness (mm): 10 / 12.5 / 15 / 25 / 30
Ceiling Thickness (in): 3/8 or 1/2 or 9/16 or 1 or 1 3/16
Min. Recessing Depth (mm): 160
Min. Recessing Depth (in): 6 5/16
Light Distribution: Direct
Diffuser: PMMA - Opal or Micro-Prism
Fixture Finish: SSR/BKV/CWI/CRY/HAB/LAG/UFT/ITA/RUA/RUR/MIC/FTG/MYG/TWT/LOD/PUS/FRO/FUP/KIA/POP/BLS/SPG/MEY/GOH/GUM/CHC/COM/ABZ/JAG/OBR/MOS/ROR

ELECTRICAL

Fixture Material: Aluminum

Constant Current (MA): 800

Lamp Type: LED (Zhaga Standard) Input Wattage (W): 55 Total Output Wattage (W): 46 Dimming: Tri-Mode (Non-Dimming and Phase Dimming (120Vac only) and 0-10V Dimming) Driver Included: Yes Driver Location: Integrated Driver Type: Constant Current - Universal Driver Class: Class 2 Input Voltage (V): 120 - 277

LED	
Color Temperature (°K): 3000 / 3500 / 4000	
Max. Delivered Lumen (lm): 4550 / 4616 / 4710	
CRI: >80 CRI	
Efficiency (%): 0.65	
Lamp Life (hrs): 50000	

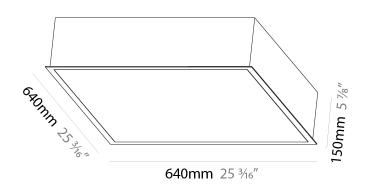
OPTICAL

RATINGS AND CERTIFICATIONS

Certified By: Certified for North American Standards IP rating: IP20

PROJECT	
TYPE	
SPECIFIER	
QUANTITY	
DATE	





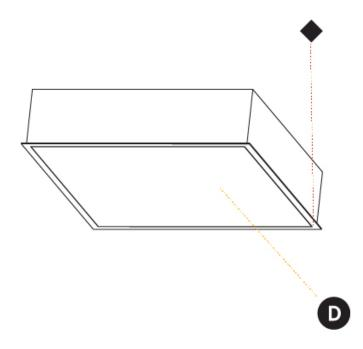




PI2 STANDARD RECESSED

A37737-

PROJECT		
TYPE		
SPECIFIER		
QUANTITY		
DATE		





ZANEEN®

PI2 STANDARD RECESSED

A37741			-	-
base number	LED Dimming	Color	Finishes (Diamond)	Diffuser

1.To build a product code in our configurator select the specify button on the base model # product page

2. To build a manual product code on this datasheet choose from the options listed below in blue font and add the suffix to the base model #

GENERAL

Series: Pi2	
Subseries: Pi2 Standard	
Brand: Prolicht	
Division: Architectural	
Mounting Type: Recessed	
Mounting Location: Ceiling	
Subcategory: Ambient	

Mounting Type: Recessed Mounting Location: Ceiling Subcategory: Ambient PHYSICAL Shape: Square Length (mm): 340 Length (in): 13 ¾ Width (mm): 340 Width (in): 13 ½ Height (mm): 150 Height (in): 5 ½ Ceiling Thickness (mm): 10 / 12.5 / 15 / 25 / 30 Ceiling Thickness (in): 3/8 or 1/2 or 9/16 or 1 or 1 3/16 Min. Recessing Depth (mm): 160 Min. Recessing Depth (in): 6 ½ Light Distribution: Direct Diffuser: PMMA - Opal or Micro-Prism Fixture Finish: SSR / BKV / CWI / CRY / HAB / LAG / UFT / ITA / RUA / RUR /
Subcategory: Ambient PHYSICAL Shape: Square Length (mm): 340 Length (in): $13^{\frac{3}{6}}$ Width (mm): 340 Width (in): $13^{\frac{3}{6}}$ Height (mm): 150 Height (in): $5^{\frac{7}{6}}$ Ceiling Thickness (mm): $10 / 12.5 / 15 / 25 / 30$ Ceiling Thickness (in): $3/8$ or $1/2$ or $9/16$ or 1 or $13/16$ Min. Recessing Depth (mm): 160 Min. Recessing Depth (in): $6^{\frac{5}{16}}$ Light Distribution: Direct Diffuser: PMMA - Opal or Micro-Prism
PHYSICAL Shape: Square Length (mm): 340 Length (in): $13\frac{3}{8}$ Width (mm): 340 Width (in): $13\frac{3}{8}$ Height (mm): 150 Height (in): $5\frac{7}{8}$ Ceiling Thickness (mm): $10/12.5/15/25/30$ Ceiling Thickness (in): $3/8$ or $1/2$ or $9/16$ or 1 or $13/16$ Min. Recessing Depth (mm): 160 Min. Recessing Depth (in): $6\frac{5}{16}$ Light Distribution: Direct Diffuser: PMMA - Opal or Micro-Prism
Shape: Square Length (mm): 340 Length (in): $13^{\frac{3}{6}}$ Width (mm): 340 Width (in): $13^{\frac{3}{6}}$ Height (in): $13^{\frac{3}{6}}$ Height (mm): 150 Height (in): $5^{\frac{7}{6}}$ Ceiling Thickness (mm): $10 / 12.5 / 15 / 25 / 30$ Ceiling Thickness (in): $3/8$ or $1/2$ or $9/16$ or 1 or 1 $3/16$ Min. Recessing Depth (mm): 160 Min. Recessing Depth (in): $6^{\frac{5}{2}}$ Light Distribution: Direct Diffuser: PMMA - Opal or Micro-Prism
Length (mm): 340 Length (in): $13\frac{3}{6}$ Width (mm): 340 Width (in): $13\frac{3}{6}$ Height (in): 150 Height (in): $5\frac{7}{6}$ Ceiling Thickness (mm): $10/12.5/15/25/30$ Ceiling Thickness (in): $3/8$ or $1/2$ or $9/16$ or 1 or $13/16$ Min. Recessing Depth (mm): 160 Min. Recessing Depth (in): $6\frac{5}{16}$ Light Distribution: Direct Diffuser: PMMA - Opal or Micro-Prism
Length (in): $13\frac{3}{6}$ Width (mm): 340 Width (in): $13\frac{3}{6}$ Height (in): 150 Height (in): $5\frac{7}{6}$ Ceiling Thickness (mm): $10/12.5/15/25/30$ Ceiling Thickness (in): $3/8$ or $1/2$ or $9/16$ or 1 or $13/16$ Min. Recessing Depth (mm): 160 Min. Recessing Depth (in): $6\frac{5}{16}$ Light Distribution: Direct Diffuser: PMMA - Opal or Micro-Prism
Width (mm): 340 Width (in): $13\frac{3}{8}$ Height (mm): 150 Height (in): $5\frac{7}{8}$ Ceiling Thickness (mm): $10/12.5/15/25/30$ Ceiling Thickness (in): $3/8$ or $1/2$ or $9/16$ or 1 or $13/16$ Min. Recessing Depth (mm): 160 Min. Recessing Depth (in): $6\frac{5}{16}$ Light Distribution: Direct Diffuser: PMMA - Opal or Micro-Prism
Width (in): $13\frac{3}{6}$ Height (mm): 150 Height (in): $5\frac{7}{6}$ Ceilling Thickness (mm): $10/12.5/15/25/30$ Ceilling Thickness (in): $3/8$ or $1/2$ or $9/16$ or 1 or 1 $3/16$ Min. Recessing Depth (mm): 160 Min. Recessing Depth (in): $6\frac{5}{16}$ Light Distribution: Direct Diffuser: PMMA - Opal or Micro-Prism
Height (mm): 150 Height (in): $5\frac{7}{8}$ Ceilling Thickness (mm): $10 / 12.5 / 15 / 25 / 30$ Ceilling Thickness (in): $3/8$ or $1/2$ or $9/16$ or 1 or 1 $3/16$ Min. Recessing Depth (mm): 160 Min. Recessing Depth (in): $6\frac{5}{16}$ Light Distribution: Direct Diffuser: PMMA - Opal or Micro-Prism
Height (in): $5\frac{7}{8}$ Ceiling Thickness (mm): $10/12.5/15/25/30$ Ceiling Thickness (in): $3/8$ or $1/2$ or $9/16$ or 1 or $13/16$ Min. Recessing Depth (mm): 160 Min. Recessing Depth (in): $6\frac{5}{16}$ Light Distribution: Direct Diffuser: PMMA - Opal or Micro-Prism
Ceiling Thickness (mm): $10 / 12.5 / 15 / 25 / 30$ Ceiling Thickness (in): $3/8$ or $1/2$ or $9/16$ or 1 or 1 $3/16$ Min. Recessing Depth (mm): 160 Min. Recessing Depth (in): $6\frac{5}{16}$ Light Distribution: Direct Diffuser: PMMA - Opal or Micro-Prism
Ceiling Thickness (in): $3/8$ or $1/2$ or $9/16$ or 1 or $13/16$ Min. Recessing Depth (mm): 160 Min. Recessing Depth (in): $6\frac{5}{16}$ Light Distribution: Direct Diffuser: PMMA - Opal or Micro-Prism
Min. Recessing Depth (mm): 160 Min. Recessing Depth (in): 6 $\frac{5}{16}$ Light Distribution: Direct Diffuser: PMMA - Opal or Micro-Prism
Min. Recessing Depth (in): 6 \(^5\)/ ₁₆ Light Distribution: Direct Diffuser: PMMA - Opal or Micro-Prism
Light Distribution: Direct Diffuser: PMMA - Opal or Micro-Prism
Diffuser: PMMA - Opal or Micro-Prism
Fixture Finish: SSR / BKV / CWI / CRY / HAB / LAG / UFT / ITA / RUA / RUR /
MIC / FTG / MYG / TWT / LOD / PUS / FRO / FUP / KIA / POP / BLS / SPG /

MEY / GOH / GUM / CHC / COM / ABZ / JAG / OBR / MOS / ROR Fixture Material: Aluminum

ELECTRICAL

Lamp Type: LED (Zhaga Standard)
Input Wattage (W): 12.4

Total Output Wattage (W): 10.8

Dimming: Tri-Mode (Non-Dimming and Phase Dimming (120Vac only) and 0-10V Dimming)

Driver Included: Yes

Driver Location: Integrated

Driver Type: Constant Current - Universal

Driver Class: Class 2

Input Voltage (V): 120 - 277

Constant Current (MA): 350

LED

Color Temperature (°K): 3000 / 3500 / 4000

Max. Delivered Lumen (lm): 880 / 950 / 970

CRI: >80 CRI

Efficiency (%): 0.65

Lamp Life (hrs): 50000

OPTICAL

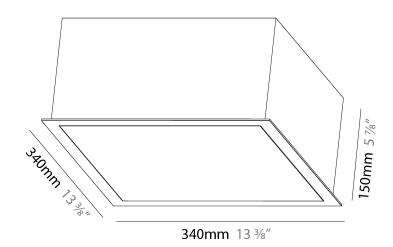
RATINGS AND CERTIFICATIONS

Certified By: Certified for North American Standards

IP rating: IP20

PROJECT	
TYPE	
SPECIFIER	
QUANTITY	
DATE	













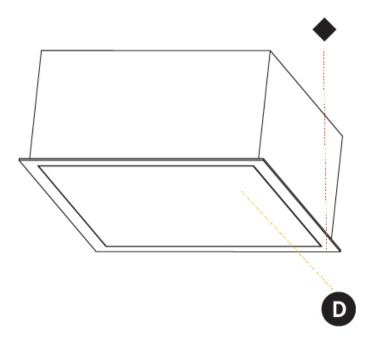




PI2 STANDARD RECESSED

A37741-

PROJECT	
TYPE	
SPECIFIER	
QUANTITY	
DATE	







PI₂

PROJECT		
TYPE		
SPECIFIER		
QUANTITY		
DATE		

Fixture Finish



Digital: Not all screens are calibrated the same, and therefore, colors will appear differently betwee Physical: When texture is involved, there will be variations in color, character and tone within a pro



and between product families.



PI2

PROJECT
TYPE
SPECIFIER
QUANTITY
DATE

LEGEND

T Y	Tues o		A N 0		special LED (upon request) DCP, DCPW tupable
<u></u>	floor-mounted	¥	pivotable	⊛	special LED (upon request) RGB, RGBW, tunable, gold+, meat+, art+, fashion+
7	wall and ceiling: recessed and surface mounted	S	rotating	0	warm dim / natural dimming LED
1	ceiling-mounted and wall-mounted	Œ	illuminate tilted	0	rechargeable battery powered
\rightarrow	wall-mounted	T	color of suspension cable	III.	fixture with natural vivid LED (upon request)
Y	omni-directional light distribution	1	length of suspension cable	CRI	color rendering index
	direct light distribution	Δ	reflector degree selection	(K)	color temperature
X	direct/indirect light distribution	s s	super spot	LM	lumen (luminous flux)
M	indirect light distribution	*	lens	₩)	efficacy (lumens per watt)
	asymmetric light distribution	8	lens pack	UGR	Unified Glare Rating (UGR) range from 5-40
	aura light distribution	0	shine ring	**	marine grade (AISI 316 stainless steel)
R	round wall or ceiling cut-out	0	integrated shine ring with diffuser	3	walk on
Z)	square wall or ceiling cut-out		free individual colors 01-29	②	drive on
4	the supplied jig specifies the cutout dimensions	Ċ	individual colors: 00 (free of charge), 01-25 (extra charge)	DSC	Dark Sky Compliance
d •,→	minimum distance (meters) lamp - object	•	luminaire part to be colored (F1)	Ġ	Americans with Disabilities Act (less than 4" off the wall located between 27"-84" from floor)
主	recessed depth		luminaire part to be colored (F2)		lamp protected against explosion
1	ceiling thickness in mm		luminaire part to be colored (F3)		blown glass using traditional methods by master glass blower
1	ceiling thickness selection		luminaire part to be colored (F4)	()	acoustic material
	dimmable DP (phase), DV (0-10V), DD (dali), DS (step-dim)	•	luminaire part to be colored (F5)		protection class I, protection insulation
- Laco	included or excluded LED driver/transformer/ control gear	•	color of 3-circuit adaptor		protection class II, protection insulation
४	separately switchable	\odot	indirect diffuser	. (1)	ETL Certified to UL and CSA Standards
9	sensor	O	direct diffuser	c (W) us	UL Certified to UL and CSA Standards
	remote control	(3)	ball-proof (upon request)	(1)	CSA Certified to UL and CSA Standards
9	available upon request	0	accessory	②	Certified for North American Standards

IP RATING

IP20	protected against ingress of solid bodies greater than 12.5mm (finger)
IP33	protected against ingress of solid bodies greater than 2.5mm protected against sprays of water up to 60 degrees from the vertical (rain)
IP40	protected against ingress of solid bodies greater than 1mm (wire) no protection against the ingress of moisture
IP43	protected against ingress of solid bodies greater than 1mm (wire) protected against sprays of water up to 60 degrees from the vertical (rain)
IP44	protected against ingress of solid bodies greater than 1mm (wire) protected against water splashed from all directions
IP54	protected against limited ingress of dust (wet rooms/covered outdoor areas) protected against water splashed from all directions
IP65	protected against ingress of dust protected against jets of water
IP66	protected against ingress of dust protected against powerful jets of water or heavy seas
IP67	protected against ingress of dust protected against immersion of water between 15cm - 1m for 30 minutes
IP68	protected against ingress of dust protected against immersion of water under pressure for long periods

IK RATING

above the surface)

100000	281994000 PA-24594000 DEVENOUS PARTIES O
IK02	protected against 0.2 joules impact (equivalent to 0.25kg mass dropped from 80mm above the surface)
ІКОЗ	protected against 0.35 joules impact (equivalent to 0.25kg mass dropped from 140mm above the surface)
IK04	protected against 0.5 joules impact (equivalent to 0.25kg mass dropped from 200mm above the surface)
IK05	protected against 0.7 joules impact (equivalent to 0.25kg mass dropped from 280mm above the surface)
1K06	protected against 1 joules impact (equivalent to 0.25kg mass dropped from 400mm above the surface)
IK07	protected against 2 joules impact (equivalent to 0.5kg mass dropped from 400mm above the surface)
IK08	protected against 5 joules impact (equivalent to 1.7kg mass dropped from 300mm above the surface)
IK09)	protected against 10 joules impact (equivalent to 5.0kg mass dropped from 200mm above the surface)

protected against 20 joules impact (equivalent to 5.0kg mass dropped from 400mm above the surface)

protected against 0.14 joules impact (equivalent to 0.25kg mass dropped from 56mm