GIUUP 1 SURFACE

D43028-

base number

Finish Options

 $1. To \ build\ a\ product\ code\ in\ our\ configurator\ select\ the\ specify\ button\ on\ the\ base\ model\ \#\ product\ page$

2. To build a manual product code on this datasheet choose from the options listed below in blue font and add the suffix to the base model #

GENERAL

| Series: GiuUp | |
|-------------------------|--|
| Subseries: GiuUp 1 | |
| Brand: Icone | |
| Division: Design | |
| Mounting Type: Surface | |
| Mounting Location: Wall | |
| Subcategory: Ambient | |

| PHYSICAL |
|---------------------------------------|
| Shape: Rectangle |
| Length (mm): 302 |
| Length (in): 11 1/8 |
| Width (mm): 150 |
| Width (in): 5 1/8 |
| Light Distribution: Direct / Indirect |
| Fixture Finish: WHI / BLK / DGY |
| Fixture Material: Aluminum |
| Cable Details: 800mm / 31 1/2" |

ELECTRICAL

| ELECTRICAL | |
|---|--|
| Lamp Type: LED | |
| Total Output Wattage (W): 20 | |
| Dimming: Electronic Low Voltage Dimming | |
| Input Voltage (V): 120Vac Direct Line | |
| | |


LED

| Number of LEDs: 1 |
|------------------------------|
| Color Temperature (°K): 3000 |
| Nominal Lumen (lm): 1900 |
| CRI: >90 CRI |
| Lamp Life (hrs): 50000 |

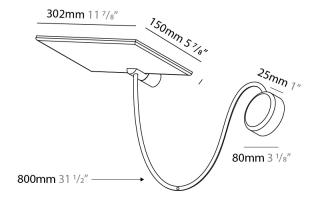
OPTICAL

RATINGS AND CERTIFICATIONS

| Certified By: Certified for North American Standards |
|--|
| IP rating: IP20 |









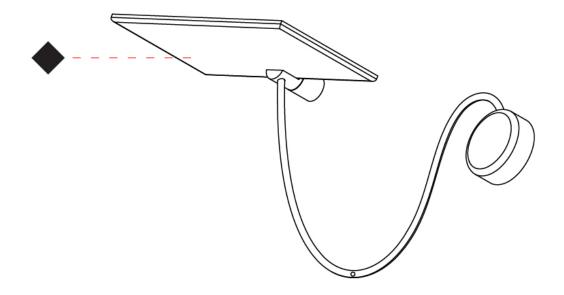




GIUUP 1 SURFACE

D43028-

| PROJECT | |
|-----------|--|
| ТҮРЕ | |
| SPECIFIER | |
| QUANTITY | |
| DATE | |





GIUUP SINGLE SURFACE

D43029-

base number

Options

1.To build a product code in our configurator select the specify button on the base model # product page

2. To build a manual product code on this datasheet choose from the options listed below in blue font and add the suffix to the base model #

GENERAL

| Series: GiuUp | |
|-------------------------|--|
| Subseries: GiuUp Single | |
| Brand: Icone | |
| Division: Design | |
| Mounting Type: Surface | |
| Mounting Location: Wall | |
| Subcategory: Ambient | |

| PHYSICAL | |
|---|--|
| Shape: Rectangle | |
| Length (mm): 302 | |
| Length (in): 11 ⁷ / ₈ | |
| Width (mm): 150 | |
| Width (in): 5 $\frac{7}{8}$ | |
| Light Distribution: Direct / Indirect | |
| Fixture Finish: WHI / BLK / DGY | |
| Fixture Material: Aluminum | |

ELECTRICAL Lamp Type: LED


Total Output Wattage (W): 40

| Dimming: Electronic Low Voltage Dimming | |
|---|--|
| Input Voltage (V): 120Vac Direct Line | |
| LED | |
| Number of LEDs: 1 | |
| Color Temperature (°K): 3000 | |
| Nominal Lumen (lm): 3800 | |
| CRI: >90 CRI | |

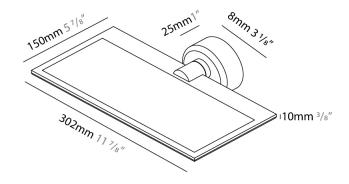
RATINGS AND CERTIFICATIONS

Lamp Life (hrs): 50000

Certified By: Certified for North American Standards IP rating: IP20









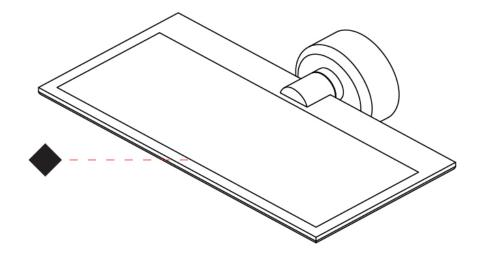




GIUUP SINGLE SURFACE

D43029-

| PROJECT | |
|-----------|---|
| TYPE | _ |
| SPECIFIER | _ |
| QUANTITY | _ |
| DATE | |





GIUUP SURFACE

D43032-

base number

Options

 $1. To \ build\ a\ product\ code\ in\ our\ configurator\ select\ the\ specify\ button\ on\ the\ base\ model\ \#\ product\ page$

2. To build a manual product code on this datasheet choose from the options listed below in blue font and add the suffix to the base model #

GENERAL

| Series: GiuUp |
|-------------------------|
| Brand: Icone |
| Division: Design |
| Mounting Type: Surface |
| Mounting Location: Wall |
| Subcategory: Ambient |

PHYSICAL

| Shape: Rectangle |
|---------------------------------------|
| Length (mm): 302 |
| Length (in): 11 1/8 |
| Width (mm): 150 |
| Width (in): 5 1/8 |
| Light Distribution: Direct / Indirect |
| Fixture Finish: WHI / BLK / DGY |
| Fixture Material: Aluminum |
| Cable Details: 800mm / 31 1/2" |

ELECTRICALLamp Type: LED


| Total Output Wattage (W): 40 |
|---|
| Dimming: Electronic Low Voltage Dimming |
| Input Voltage (V): 120Vac Direct Line |
| LED |
| Number of LEDs: 1 |
| - 1 - (4:3) |

| Number of LEDs: 1 | |
|------------------------------|--|
| Color Temperature (°K): 3000 | |
| Nominal Lumen (lm): 3800 | |
| CRI: >90 CRI | |
| Lamp Life (hrs): 50000 | |

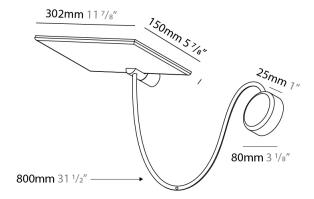
OPTICAL

RATINGS AND CERTIFICATIONS

| Certified By: Certified for North American Standards | |
|--|--|
| IP rating: IP20 | |











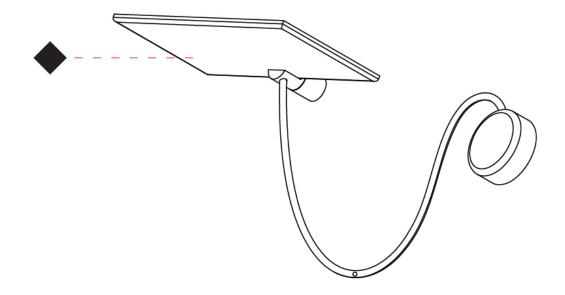
Page 5/14



GIUUP SURFACE

D43032-

| PROJECT | |
|-----------|--|
| ТҮРЕ | |
| SPECIFIER | |
| QUANTITY | |
| DATE | |





GIUUP SURFACE

D43033-

base number

Finish Options

 $1. To \ build\ a\ product\ code\ in\ our\ configurator\ select\ the\ specify\ button\ on\ the\ base\ model\ \#\ product\ page$

2. To build a manual product code on this datasheet choose from the options listed below in blue font and add the suffix to the base model #

GENERAL

| Series: GiuUp |
|-------------------------|
| Brand: Icone |
| Division: Design |
| Mounting Type: Surface |
| Mounting Location: Wall |
| Subcategory: Ambient |

| PHYSICAL | |
|---|--|
| Shape: Rectangle | |
| _ength (mm): 302 | |
| Length (in): 11 ⁷ / ₈ | |
| Nidth (mm): 150 | |
| Nidth (in): 5 1/8 | |
| ight Distribution: Direct / Indirect | |
| Fixture Finish: WHI / BLK / DGY | |
| Fixture Material: Aluminum | |
| | |

ELECTRICAL

| Lamp Type: LED |
|---|
| Total Output Wattage (W): 20 |
| Dimming: Electronic Low Voltage Dimming |
| Input Voltage (V): 120Vac Direct Line |
| |

LED

| Number of LEDs: 1 | |
|------------------------------|---|
| Color Temperature (°K): 3000 | |
| Nominal Lumen (lm): 1900 | |
| CRI: >90 CRI | |
| Lamp Life (hrs): 50000 | _ |

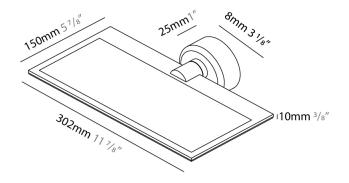
OPTICAL

RATINGS AND CERTIFICATIONS

| Certified By: Certified for North American Standards | |
|--|--|
| IP rating: IP20 | |









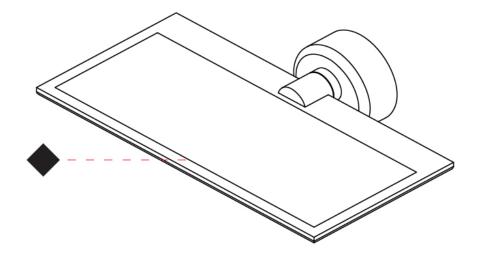




GIUUP SURFACE

D43033-

| PROJECT |
|-----------|
| ГҮРЕ |
| SPECIFIER |
| QUANTITY |
| DATE |







GIUUP 2 SURFACE

D43034-

base number

Options

1.To build a product code in our configurator select the specify button on the base model # product page

2. To build a manual product code on this datasheet choose from the options listed below in blue font and add the suffix to the base model #

GENERAL

| Series: GiuUp | |
|-------------------------|--|
| Subseries: GiuUp 2 | |
| Brand: Icone | |
| Division: Design | |
| Mounting Type: Surface | |
| Mounting Location: Wall | |
| Subcategory: Ambient | |

PHYSICAL

| Shape: Rectangle | |
|--|--|
| Length (mm): 302 | |
| Length (in): 11 1/8 | |
| Width (mm): 150 | |
| Width (in): 5 $\frac{7}{8}$ | |
| Light Distribution: Direct / Indirect | |
| Fixture Finish: WHI / BLK / DGY | |
| Fixture Material: Aluminum | |
| Cable Details: 800mm / 31 1/2" per panel | |

ELECTRICAL

| L | Lamp Type: LED |
|---|---|
| 1 | Total Output Wattage (W): 40 |
| 1 | Max. Wattage Per Lamp (W): 20 |
| [| Dimming: Electronic Low Voltage Dimming |
| Ī | Input Voltage (V): 120Vac Direct Line |
| i | IFD |

| Number of LEDs: 2 | |
|------------------------------|--|
| Color Temperature (°K): 3000 | |
| Nominal Lumen (lm): 3800 | |
| CRI: >90 CRI | |
| Lamp Life (hrs): 50000 | |
| | |

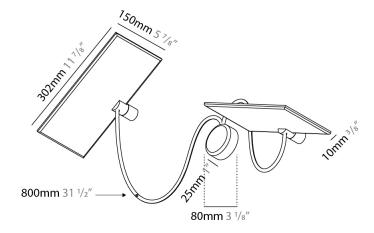
OPTICAL

RATINGS AND CERTIFICATIONS

Certified By: Certified for North American Standards IP rating: IP20











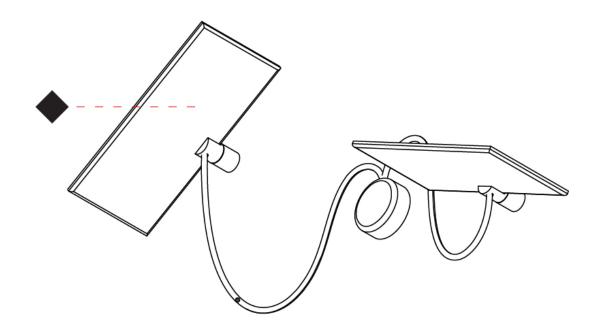
3 J-Box Cover Plate included



GIUUP 2 SURFACE

D43034-

| PROJECT | |
|----------|---|
| YPE | _ |
| PECIFIER | _ |
| QUANTITY | _ |
| DATE | _ |





GIUUP 2 SURFACE

D43035-

base number

Options

 $1. To \ build\ a\ product\ code\ in\ our\ configurator\ select\ the\ specify\ button\ on\ the\ base\ model\ \#\ product\ page$

2. To build a manual product code on this datasheet choose from the options listed below in blue font and add the suffix to the base model #

GENERAL

| |
|-------------------------|
| Series: GiuUp |
| Subseries: GiuUp 2 |
| Brand: Icone |
| Division: Design |
| Mounting Type: Surface |
| Mounting Location: Wall |
| Subcategory: Ambient |
| |

PHYSICAL

| Shape: Rectangle |
|--|
| Length (mm): 302 |
| Length (in): 11 1/8 |
| Width (mm): 150 |
| Width (in): 5 $\frac{7}{8}$ |
| Light Distribution: Direct / Indirect |
| Fixture Finish: WHI / BLK / DGY |
| Fixture Material: Aluminum |
| Cable Details: 800mm / 31 1/2" per panel |

ELECTRICAL

| Lamp Type: LED | |
|---|--|
| Total Output Wattage (W): 80 | |
| Max. Wattage Per Lamp (W): 40 | |
| Dimming: Electronic Low Voltage Dimming | |
| Input Voltage (V): 120Vac Direct Line | |
| | |

LED


| Number of LEDs: 2 | |
|------------------------------|--|
| Color Temperature (°K): 3000 | |
| Nominal Lumen (lm): 7600 | |
| CRI: >90 CRI | |
| Lamp Life (hrs): 50000 | |

OPTICAL

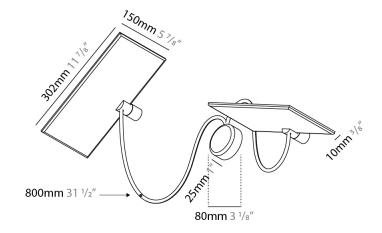
RATINGS AND CERTIFICATIONS

Certified By: Certified for North American Standards

IP rating: IP20









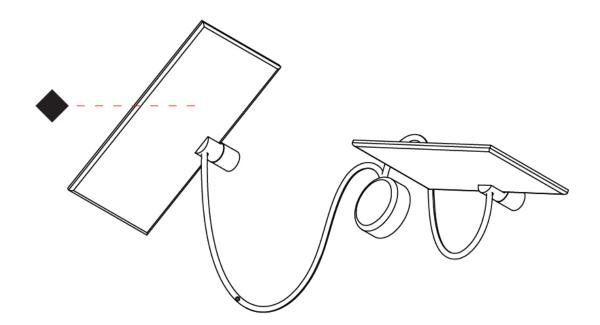




GIUUP 2 SURFACE

D43035-

| ROJECT | |
|----------|---|
| YPE | |
| PECIFIER | _ |
| QUANTITY | _ |
| ATE | |







GIUUP

| PROJECT | | |
|-----------|--|--|
| TYPE | | |
| SPECIFIER | | |
| QUANTITY | | |
| DATE | | |

Fixture Finish

White - WHI





Digital: Not all screens are calibrated the same, and therefore, colors will appear differently between screens. **Physical:** When texture is involved, there will be variations in color, character and tone within a product series and between product families.





GIUUP

| - | PROJECT |
|---|-----------|
| - | TYPE |
| | SPECIFIER |
| (| QUANTITY |
| Ī | DATE |
| _ | |

LEGEND

| Т | | _ | | | special LED (upon request) RGR_RGRW_tunable |
|---------------|--|-----------|--|--------------|--|
| | floor-mounted | ¥ | pivotable | ⊛ | special LED (upon request) RGB, RGBW, tunable, gold+, meat+, art+, fashion+ |
| 7 | wall and ceiling: recessed and surface mounted | S | rotating | 0 | warm dim / natural dimming LED |
| \uparrow | ceiling-mounted and wall-mounted | Œ | illuminate tilted | 0 | rechargeable battery powered |
| \rightarrow | wall-mounted | I | color of suspension cable | THESE | fixture with natural vivid LED (upon request) |
| Y | omni-directional light distribution | ↓ | length of suspension cable | CRI | color rendering index |
| | direct light distribution | | reflector degree selection | (K) | color temperature |
| | direct/indirect light distribution | s s | super spot | (LM) | lumen (luminous flux) |
| Y | indirect light distribution | * | lens | ₩ <u></u> | efficacy (lumens per watt) |
| | asymmetric light distribution | \otimes | lens pack | UGR | Unified Glare Rating (UGR) range from 5-40 |
| X | aura light distribution | 0 | shine ring | * | marine grade (AISI 316 stainless steel) |
| R | round wall or ceiling cut-out | 0 | integrated shine ring with diffuser | 3 | walk on |
| \Box | square wall or ceiling cut-out | | free individual colors 01-29 | ② | drive on |
| 4 | the supplied jig specifies the cutout dimensions | Ĉ | individual colors: 00 (free of charge), 01-25 (extra charge) | DSC | Dark Sky Compliance |
| □+, + | minimum distance (meters) lamp - object | • | luminaire part to be colored (F1) | Ġ | Americans with Disabilities Act (less than 4" off the wall located between 27"-84" from floor) |
| $\hat{\pm}$ | recessed depth | lack | luminaire part to be colored (F2) | | lamp protected against explosion |
| | ceiling thickness in mm | | luminaire part to be colored (F3) | | blown glass using traditional methods by master glass blower |
| 1 | ceiling thickness selection | | luminaire part to be colored (F4) | ♦ ® | acoustic material |
| | dimmable DP (phase), DV (0-10V), DD (dali), DS (step-dim) | • | luminaire part to be colored (F5) | | protection class I, protection insulation |
| ₹ | included or excluded LED driver/transformer/ control gear | • | color of 3-circuit adaptor | | protection class II, protection insulation |
| 8 | separately switchable | \odot | indirect diffuser | . (1) | ETL Certified to UL and CSA Standards |
| 9 | sensor | O | direct diffuser | ։ (Մ) ու | UL Certified to UL and CSA Standards |
| | remote control | 1 | ball-proof (upon request) | (1) | CSA Certified to UL and CSA Standards |
| 9 | available upon request | 0 | accessory | (Z) | Certified for North American Standards |

IP RATING

| IP20 | protected against ingress of solid bodies greater than 12.5mm (finger) |
|------|---|
| IP33 | protected against ingress of solid bodies greater than 2.5mm protected against sprays of water up to 60 degrees from the vertical (rain) |
| IP40 | protected against ingress of solid bodies greater than 1mm (wire) no protection against the ingress of moisture |
| IP43 | protected against ingress of solid bodies greater than 1mm (wire) protected against sprays of water up to 60 degrees from the vertical (rain) |
| IP44 | protected against ingress of solid bodies greater than 1mm (wire) protected against water splashed from all directions |
| IP54 | protected against limited ingress of dust (wet rooms/covered outdoor areas) protected against water splashed from all directions |
| IP65 | protected against ingress of dust protected against jets of water |
| IP66 | protected against ingress of dust protected against powerful jets of water or heavy seas |
| IP67 | protected against ingress of dust protected against immersion of water between 15cm - 1m for 30 minutes |
| IP68 | protected against ingress of dust protected against immersion of water under pressure for long periods |

IK RATING

above the surface)

| IK02 | above the surface) |
|------|---|
| IK03 | protected against 0.35 joules impact (equivalent to 0.25kg mass dropped from 140mm above the surface) |
| IK04 | protected against 0.5 joules impact (equivalent to 0.25kg mass dropped from 200mm above the surface) |
| IK05 | protected against 0.7 joules impact (equivalent to 0.25kg mass dropped from 280mm above the surface) |
| IKO6 | protected against 1 joules impact (equivalent to 0.25kg mass dropped from 400mm above the surface) |
| IK07 | protected against 2 joules impact (equivalent to 0.5kg mass dropped from 400mm above the surface) $$ |
| IK08 | protected against 5 joules impact (equivalent to 1.7kg mass dropped from 300mm above the surface) |
| IK09 | protected against 10 joules impact (equivalent to 5.0kg mass dropped from 200mm above the surface) |

protected against 20 joules impact (equivalent to 5.0kg mass dropped from 400mm above the surface)

protected against 0.14 joules impact (equivalent to 0.25kg mass dropped from 56mm

protected against 0.2 joules impact (equivalent to 0.25kg mass dropped from 80mm