

IC-110-21-42

base number

DESCRIPTION

Insulated Ceiling New Construction Recessed Frame Kit (110mm (4 1/3")), Max. 21W 500mA, Tri-Mode Dimming

- 1.To build a product code in our configurator select the specify button on the base model # product page
- 2. To build a manual product code on this datasheet choose from the options listed below in blue font and add the suffix to the base model #

GENERAL

Division: Architectural

PHYSICAL

Fixture Material: Metal

ELECTRICAL

Lamp Type: LED

Total Output Wattage (W): 14-21

Dimming: Tri-Mode (Non-Dimming and Phase Dimming (120Vac only) and 0-10V Dimming)

Driver Type: Constant Current - Universal

Driver Class: Class 2

Input Voltage (V): 120 - 277


Constant Current (MA): 500

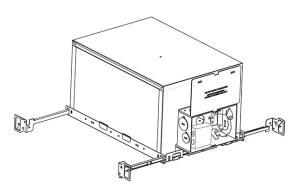
Constant Voltage (V): 24-42

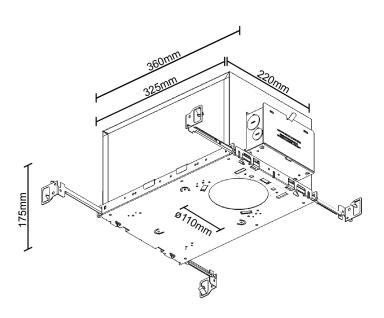
Upon Request: 0-10Vdc dimming / Phase dimming @120Vac only / 277Vac

RATINGS AND CERTIFICATIONS

Certified By: Certified for North American Standards











| PROJECT | | | |
|-----------|--|--|--|
| TYPE | | | |
| SPECIFIER | | | |
| QUANTITY | | | |
| DATE | | | |

LEGEND

| = | oor-mounted | ¥ | | | |
|------------------|---|----------|--|-----------------|--|
| | _ floor-mounted | | pivotable | ⊛ | special LED (upon request) RGB, RGBW, tunable, gold+, meat+, art+, fashion+ |
| × 1 | wall and ceiling: recessed and surface mounted | | rotating | 0 | warm dim / natural dimming LED |
| ↑ ce | ceiling-mounted and wall-mounted | | illuminate tilted | 0 | rechargeable battery powered |
| → w | vall-mounted | I | color of suspension cable | THEO | fixture with natural vivid LED (upon request) |
| or | omni-directional light distribution | | length of suspension cable | | color rendering index |
| di | lirect light distribution | D | reflector degree selection | (K) | color temperature |
| di | lirect/indirect light distribution | s s | super spot | (<u>X</u>) | lumen (luminous flux) |
| in | ndirect light distribution | * | lens | ₹ | efficacy (lumens per watt) |
| as | symmetric light distribution | 8 | lens pack | UGR | Unified Glare Rating (UGR) range from 5-40 |
| au | ura light distribution | 0 | shine ring | € | marine grade (AISI 316 stainless steel) |
| ₯ ro | ound wall or ceiling cut-out | \odot | integrated shine ring with diffuser | 3 | walk on |
| Sc | quare wall or ceiling cut-out | | free individual colors 01-29 | ② | drive on |
| ද ි දු th | he supplied jig specifies the cutout dimensions | C | individual colors: 00 (free of charge), 01-25 (extra charge) | DSC | Dark Sky Compliance |
| d•₊+ m | ninimum distance (meters) lamp - object | ♦ | luminaire part to be colored (F1) | Ġ | Americans with Disabilities Act (less than 4" off the wall located between 27"-84" from floor) |
| <u></u> re | ecessed depth | lack | luminaire part to be colored (F2) | | lamp protected against explosion |
| ‡ ce | eiling thickness in mm | • | luminaire part to be colored (F3) | | blown glass using traditional methods by master glass blower |
| 1 ce | eiling thickness selection | | luminaire part to be colored (F4) | | acoustic material |
| == (st | limmable DP (phase), DV (0-10V), DD (dali), DS step-dim) | | luminaire part to be colored (F5) | | protection class I, protection insulation |
| in cc | ncluded or excluded LED driver/transformer/ ontrol gear | • | color of 3-circuit adaptor | | protection class II, protection insulation |
| රි se | eparately switchable | \odot | indirect diffuser | | ETL Certified to UL and CSA Standards |
| •் y se | ensor | 0 | direct diffuser | շ (Մ) տ | UL Certified to UL and CSA Standards |
| [re | emote control | 0 | ball-proof (upon request) | (II) | CSA Certified to UL and CSA Standards |
|) av | vailable upon request | 9 | accessory | \mathbf{Z} | Certified for North American Standards |

IP RATING

| 0 | |
|------|---|
| IP20 | protected against ingress of solid bodies greater than 12.5mm (finger) |
| IP33 | protected against ingress of solid bodies greater than 2.5mm protected against sprays of water up to 60 degrees from the vertical (rain) |
| IP40 | protected against ingress of solid bodies greater than 1mm (wire) no protection against the ingress of moisture |
| IP43 | protected against ingress of solid bodies greater than 1mm (wire) protected against sprays of water up to 60 degrees from the vertical (rain) |
| IP44 | protected against ingress of solid bodies greater than 1mm (wire) protected against water splashed from all directions |
| IP54 | protected against limited ingress of dust (wet rooms/covered outdoor areas) protected against water splashed from all directions |
| IP65 | protected against ingress of dust protected against jets of water |
| IP66 | protected against ingress of dust protected against powerful jets of water or heavy seas |
| IP67 | protected against ingress of dust protected against immersion of water between 15cm - 1m for 30 minutes |
| IP68 | protected against ingress of dust protected against immersion of water under pressure for long periods |

IK RATING

above the surface)

| IK02 | above the surface) |
|------|---|
| ІКОЗ | protected against 0.35 joules impact (equivalent to 0.25kg mass dropped from 140mm above the surface) |
| IK04 | protected against 0.5 joules impact (equivalent to 0.25kg mass dropped from 200mm above the surface) |
| IK05 | protected against 0.7 joules impact (equivalent to 0.25kg mass dropped from 280mm above the surface) |
| 1K06 | protected against 1 joules impact (equivalent to 0.25kg mass dropped from 400mm above the surface) |
| IK07 | protected against 2 joules impact (equivalent to 0.5kg mass dropped from 400mm above the surface) $$ |
| IK08 | protected against 5 joules impact (equivalent to 1.7kg mass dropped from 300mm above the surface) |
| IK09 | protected against 10 joules impact (equivalent to 5.0kg mass dropped from 200mm above the surface) |

protected against 20 joules impact (equivalent to 5.0kg mass dropped from 400mm above the surface)

protected against 0.14 joules impact (equivalent to 0.25kg mass dropped from 56mm

protected against 0.2 joules impact (equivalent to 0.25kg mass dropped from 80mm