## **ZANEEN**<sub>®</sub>

### **METROPOLIS MONOPOINT SURFACE**

#### D202000-

base number	Color	Finish	Finish	Lens
base number	Temperature	1111011	(Triangle)	Options

1. To build a product code in our configurator select the specify button on the base model #

\_


\_


product page 2. To build a manual product code on this datasheet choose from the options listed below in blue font and add the suffix to the base model #

#### GENERAL

Series: Metropolis	
Subseries: Metropolis Monopoint	
Brand: Zaneen	
Division: Design	
Mounting Type: Surface	
Mounting Location: Ceiling	
Subcategory: Pendant	
PHYSICAL	
Shape: Cylinder	
Diameter (mm): 120	
Diameter (in): 4 <sup>3</sup> / <sub>4</sub>	
Height (mm): 500	
Height (in): 19 <sup>11</sup> / <sub>16</sub>	
Light Distribution: Downlight	
Fixture Finish: BLK / BRZ / IND	
Holder Finish: BLK / BRZ / IND / WHI	
Fixture Material: Aluminum	
Upon Request: Cylinder height. Max. 1830 mm / 72". Min 153mm / 6". Min. qty re	quired
50 pcs.	·
ELECTRICAL	
Lamp Type: LED	
Input Wattage (W): 3.65	
Total Output Wattage (W): 2.7	
Dimming: Non-Dimmable	
Driver Included: Yes	
Driver Location: Integrated	
Driver Type: Constant Current - Universal	
Driver Class: Class 2	
Input Voltage (V): 120 - 277	
Constant Current (MA): 700	
Upon Request: (Not included - see components) Remote: Phase dimming @120 / 0-10Vdc dimming (dimming requires min. 3 fixtures)	/ac only
LED	
Number of LEDs: 1	
Color Temperature (°K): 3000 / 4000	
Nominal Lumen (lm): 124 / 133	
CRI: >90 CRI	
Lamp Life (hrs): 50000	
Upon Request: 3500K	
OPTICAL	
Optic°: 12 / 28 / 44	
RATINGS AND CERTIFICATIONS	
Certified By: Certified for North American Standards	

PROJECT	
ТҮРЕ	
SPECIFIER	
QUANTITY	
DATE	





Zaneen Group Inc. © 2024, T 1800-388-3382, F 416-247-9319, www.zaneen.com

IP rating: IP41 (Damp)

Upon Request: Damp Rated for Exterior

Available for International specifications by adding 'INT' at the end of the existing Model #. For assistance on 'custom' specifications, contact zteam@zaneen.com.

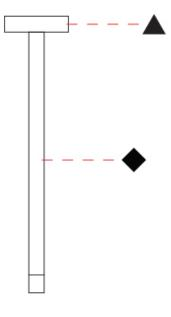
In a constant effort to supply the best product, we reserve the right to change specifications or materials without notice. The most recent specification sheets are found at zaneen.com

## ZANEEN.

### **METROPOLIS MONOPOINT SURFACE**

D202000-

PROJECT



Zaneen Group Inc. © 2024, T 1800-388-3382, F 416-247-9319, www.zaneen.com

Available for International specifications by adding 'INT' at the end of the existing Model #. For assistance on 'custom' specifications, contact zteam@zaneen.com. In a constant effort to supply the best product, we reserve the right to change specifications or materials without notice. The most recent specification sheets are found at zaneen.com



#### **METROPOLIS MONOPOINT SURFACE**

COLOR FINISH CHAR

PROJECT

**Fixture Finish** 

Holder Finish

Digital: Not all screens are calibrated the same, and therefore, colors will appear differently between screens. Physical: When texture is involved, there will be variations in color, character and tone within a product series and between product families.

D

Available for International specifications by adding 'INT' at the end of the existing Model #. For assistance on 'custom' specifications, contact zteam@zaneen.com. In a constant effort to supply the best product, we reserve the right to change specifications or materials without notice. The most recent specification sheets are found at zaneen.com

# ZANEEN.

LEGEND

#### **METROPOLIS MONOPOINT SURFACE**

PROJECT

TYPE SPECIFIER

QUANTITY

DATE

↓	floor-mounted	¥	pivotable	$\circledast$	special LED (upon request) RGB, RGBW, tunable, gold+, meat+, art+, fashion+
7	wall and ceiling: recessed and surface mounted	C	rotating	0	warm dim / natural dimming LED
Î	ceiling-mounted and wall-mounted	Œ	illuminate tilted	Ø	rechargeable battery powered
$\rightarrow$	wall-mounted	T	color of suspension cable	на	fixture with natural vivid LED (upon request)
¥	omni-directional light distribution	>	length of suspension cable	CRI	color rendering index
À	direct light distribution	Δ	reflector degree selection	<b>°К</b> )	color temperature
X	direct/indirect light distribution	s s	super spot	LM	lumen (luminous flux)
Y	indirect light distribution	Å	lens	LM ₩	efficacy (lumens per watt)
	asymmetric light distribution	Ø	lens pack	UGR	Unified Glare Rating (UGR) range from 5-40
Ä	aura light distribution	0	shine ring	3	marine grade (AISI 316 stainless steel)
R	round wall or ceiling cut-out	$\odot$	integrated shine ring with diffuser	٢	walk on
5	square wall or ceiling cut-out	Ĩ	free individual colors 01-29	۲	drive on
d d	the supplied jig specifies the cutout dimensions	ľ.	individual colors: 00 (free of charge), 01-25 (extra charge)	OSC	Dark Sky Compliance
(+*)	minimum distance (meters) lamp - object	۲	luminaire part to be colored (F1)	Ġ	Americans with Disabilities Act (less than 4" off the wall located between 27"-84" from floor)
£	recessed depth		luminaire part to be colored (F2)		lamp protected against explosion
1	ceiling thickness in mm		luminaire part to be colored (F3)		blown glass using traditional methods by master glass blower
	ceiling thickness selection		luminaire part to be colored (F4)	<b>(</b> )	acoustic material
	dimmable DP (phase), DV (0-10V), DD (dali), DS (step-dim)		luminaire part to be colored (F5)		protection class I, protection insulation
<b>~</b> ~~	included or excluded LED driver/transformer/ control gear		color of 3-circuit adaptor		protection class II, protection insulation
স	separately switchable	$\odot$	indirect diffuser		ETL Certified to UL and CSA Standards
シ	sensor	D	direct diffuser	c (H) us	UL Certified to UL and CSA Standards
	remote control	$\otimes$	ball-proof (upon request)	SP.	CSA Certified to UL and CSA Standards
ו	available upon request	U	accessory	$\mathbb{Z}$	Certified for North American Standards

#### **IP RATING**

IP20	protected against ingress of solid bodies greater than 12.5mm (finger)
IP33	protected against ingress of solid bodies greater than 2.5mm protected against sprays of water up to 60 degrees from the vertical (rain)
IP40	protected against ingress of solid bodies greater than 1mm (wire) no protection against the ingress of moisture
IP43	protected against ingress of solid bodies greater than 1mm (wire) protected against sprays of water up to 60 degrees from the vertical (rain)
IP44	protected against ingress of solid bodies greater than 1mm (wire) protected against water splashed from all directions
IP54	protected against limited ingress of dust (wet rooms/covered outdoor areas) protected against water splashed from all directions
1965	protected against ingress of dust protected against jets of water
IP66	protected against ingress of dust protected against powerful jets of water or heavy seas
IP67	protected against ingress of dust protected against immersion of water between 15cm - 1m for 30 minutes
IP68	protected against ingress of dust protected against immersion of water under pressure for long periods

#### **IK RATING**

КО1	protected against 0.14 joules impact (equivalent to 0.25kg mass dropped from 56mm above the surface)
IK02	protected against 0.2 joules impact (equivalent to 0.25kg mass dropped from 80mm above the surface)
КОЗ	protected against 0.35 joules impact (equivalent to 0.25kg mass dropped from 140mm above the surface)
IK04	protected against 0.5 joules impact (equivalent to 0.25kg mass dropped from 200mm above the surface)
КО5	protected against 0.7 joules impact (equivalent to 0.25kg mass dropped from 280mm above the surface)
КОб	protected against 1 joules impact (equivalent to 0.25kg mass dropped from 400mm above the surface)
IK07	protected against 2 joules impact (equivalent to 0.5kg mass dropped from 400mm above the surface)
КОВ	protected against 5 joules impact (equivalent to 1.7kg mass dropped from 300mm above the surface)
IK09	protected against 10 joules impact (equivalent to 5.0kg mass dropped from 200mm above the surface)
IK10	protected against 20 joules impact (equivalent to 5.0kg mass dropped from 400mm above the surface)

Zaneen Group Inc. © 2024, T 1800-388-3382, F 416-247-9319, www.zaneen.com

Available for International specifications by adding 'INT' at the end of the existing Model #. For assistance on 'custom' specifications, contact zteam@zaneen.com.

In a constant effort to supply the best product, we reserve the right to change specifications or materials without notice. The most recent specification sheets are found at zaneen.com