ZANEEN_®

IDAHO 75 SUSPENSION

A30505-

base number Finishes

DESCRIPTION

Idaho 75 System - Suspension - Profile per meter - Max 3000mm / 118 1/8"

1. To build a product code in our configurator select the specify button on the base model # , product page

2. To build a manual product code on this datasheet choose from the options listed below in blue font and add the suffix to the base model #

GENERAL

Series: Idaho			
Subseries: Idaho 75			
Brand: Prolicht			
Division: Architectural			
Mounting Type: Suspension			
Mounting Location: Ceiling			
Subcategory: Profile			
PHYSICAL			
Shape: Rectangle			
Length (mm): 1000			
Length (in): 39 ³ / ₈			
Width (mm): 75			
Width (in): 2 ¹⁵ / ₁₆			

Height (mm): 80 Height (in): 3 $\frac{1}{8}$ Weight (kg): 1.92 Weight (lbs): 4.23


Fixture Material: Aluminum

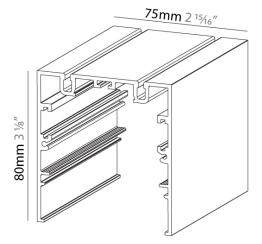
RATINGS AND CERTIFICATIONS

Certified By: Certified for North American Standards	
IP rating: IP20	



PROJECT			
TYPE			
SPECIFIER			
QUANTITY			
DATE			





max. 3000mm 118 1/8"

Available for International specifications by adding 'INT' at the end of the existing Model #. For assistance on 'custom' specifications, contact zteam@zaneen.com. In a constant effort to supply the best product, we reserve the right to change specifications or materials without notice. The most recent specification sheets are found at zaneen.com

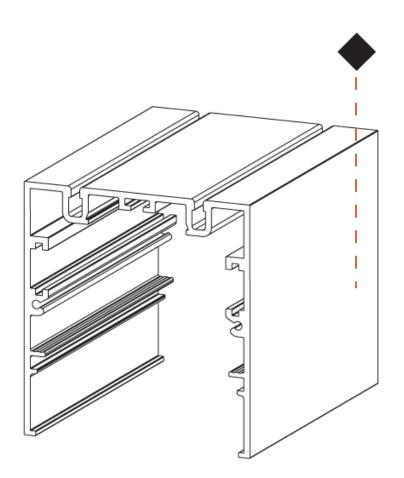
ZANEEN.

IDAHO 75 SUSPENSION

A30505-

PRO IECT

FROJECT		
ТҮРЕ		
SPECIFIER		
QUANTITY		
DATE		



Zaneen Group Inc. © 2024, T 1800-388-3382, F 416-247-9319, www.zaneen.com

Available for International specifications by adding 'INT' at the end of the existing Model #. For assistance on 'custom' specifications, contact zteam@zaneen.com.

ZANEEN.

IDAHO 75 SUSPENSION

LEGEND

PROJECT

TVDE	

SPECIFIER

QUANTITY DATE

special LED (upon request) RGB, RGBW, tunable, gold+, meat+, art+, fashion+ 1 floor-mounted Y pivotable \circledast 1 0 wall and ceiling: recessed and surface mounted rotating warm dim / natural dimming LED Œ illuminate tilted Î ceiling-mounted and wall-mounted rechargeable battery powered Ø Ţ wall-mounted color of suspension cable fixture with natural vivid LED (upon request) -> 111 \mathbb{Y} 1 CRI omni-directional light distribution length of suspension cable color rendering index Λ direct light distribution Δ reflector degree selection °K color temperature direct/indirect light distribution s s LM) super spot lumen (luminous flux) Å LM indirect light distribution lens efficacy (lumens per watt) asymmetric light distribution Q UGR Unified Glare Rating (UGR) range from 5-40 lens pack 0 ÷ marine grade (AISI 316 stainless steel) Ă aura light distribution shine ring 9 round wall or ceiling cut-out lacksquareintegrated shine ring with diffuser 1 walk on 5 square wall or ceiling cut-out ĥ free individual colors 01-29 . drive on individual colors: 00 (free of charge), 01-25 (extra d Ċ DSC the supplied jig specifies the cutout dimensions Dark Sky Compliance charge) Americans with Disabilities Act (less than 4" off the wall located between 27"-84" from floor) (++) M minimum distance (meters) lamp - object luminaire part to be colored (F1) Ġ • Î lamp protected against explosion recessed depth luminaire part to be colored (F2) blown glass using traditional methods by master € ceiling thickness in mm luminaire part to be colored (F3) A glass blower T ceiling thickness selection luminaire part to be colored (F4) 1) acoustic material dimmable DP (phase), DV (0-10V), DD (dali), DS (step-dim) luminaire part to be colored (F5) protection class I, protection insulation included or excluded LED driver/transformer/ control gear color of 3-circuit adaptor protection class II, protection insulation \odot У indirect diffuser 1 separately switchable ETL Certified to UL and CSA Standards 2 sensor D direct diffuser 6 UL Certified to UL and CSA Standards 0 0 ball-proof (upon request) SP CSA Certified to UL and CSA Standards remote control

IP RATING

available upon request

2

IP20	protected against ingress of solid bodies greater than 12.5mm (finger)
IP33	protected against ingress of solid bodies greater than 2.5mm protected against sprays of water up to 60 degrees from the vertical (rain)
IP40	protected against ingress of solid bodies greater than 1mm (wire) no protection against the ingress of moisture
IP43	protected against ingress of solid bodies greater than 1mm (wire) protected against sprays of water up to 60 degrees from the vertical (rain)
IP44	protected against ingress of solid bodies greater than 1mm (wire) protected against water splashed from all directions
IP54	protected against limited ingress of dust (wet rooms/covered outdoor areas) protected against water splashed from all directions
1965	protected against ingress of dust protected against jets of water
IP66	protected against ingress of dust protected against powerful jets of water or heavy seas
IP67	protected against ingress of dust protected against immersion of water between 15cm - 1m for 30 minutes
IP68	protected against ingress of dust protected against immersion of water under pressure for long periods

IK RATING

(Z)

КО1	protected against 0.14 joules impact (equivalent to 0.25kg mass dropped from 56mm above the surface)
IK02	protected against 0.2 joules impact (equivalent to 0.25kg mass dropped from 80mm above the surface)
КОЗ	protected against 0.35 joules impact (equivalent to 0.25kg mass dropped from 140mm above the surface)
IK04	protected against 0.5 joules impact (equivalent to 0.25kg mass dropped from 200mm above the surface)
КО5	protected against 0.7 joules impact (equivalent to 0.25kg mass dropped from 280mm above the surface)
КОб	protected against 1 joules impact (equivalent to 0.25kg mass dropped from 400mm above the surface)
IK07	protected against 2 joules impact (equivalent to 0.5kg mass dropped from 400mm above the surface)
КОВ	protected against 5 joules impact (equivalent to 1.7kg mass dropped from 300mm above the surface)
1609	protected against 10 joules impact (equivalent to 5.0kg mass dropped from 200mm above the surface)
IK10	protected against 20 joules impact (equivalent to 5.0kg mass dropped from 400mm above the surface)

Certified for North American Standards

Zaneen Group Inc. © 2024, T 1800-388-3382, F 416-247-9319, www.zaneen.com

Available for International specifications by adding 'INT' at the end of the existing Model #. For assistance on 'custom' specifications, contact zteam@zaneen.com.

U

accessory

In a constant effort to supply the best product, we reserve the right to change specifications or materials without notice. The most recent specification sheets are found at zaneen.com