

## **DMX050PROGES**

#### DESCRIPTION

 $Eldoled - POWERdrive\ PW0561S1 - DMX/RDM\ Dimming - 50W - 4x\\ 55V\ Outputs - 200-1050mA - 120-277Vac - Programmable\ LED\\ power\ supply$ 

### PHYSICAL

Length (mm): 130

Length (in):  $5\frac{1}{8}$ Width (mm): 76

Width (in): 3

Height (mm): 30

Height (in):  $1\frac{3}{16}$ Weight (kg): 0.35

Weight (lbs): 0.77

Fixture Material: Metal

### **ELECTRICAL**

Lamp Type: LED

Total Output Wattage (W): 0.3-50

Dimming: Bluetooth technology or DMX

Control Gear: DMX

Driver Type: Constant Current - Universal

Driver Class: Class 2

Housing: ENCP6 (Indoor rated only - IP65 or higher to be supplied by others)  $\,$ 

Input Voltage (V): 120 - 277


Constant Current (MA): 150-1400


Constant Voltage (V): 2-55

### **RATINGS AND CERTIFICATIONS**

Certified By: UR Listed

IP rating: Dry / Damp









## **DND0060500GS**

#### DESCRIPTION

G.E. Lightech - GELD6DMV500SL - Non-dimming - 6W - 500mA -120-277Vac - LED power supply -Used with ENCP4 -Available with IP68-Outdoor Rated -ENCP20, ENCP22

#### **GENERAL**

Division: Architectural: Components: LED Drivers


#### **PHYSICAL**


Length (mm): 60 Length (in): 2 3/8 Width (mm): 45 Width (in): 1 3/4 Height (mm): 25 Height (in): 1 Fixture Material: Plastic

**ELECTRICAL** Lamp Type: LED Total Output Wattage (W): 1-6 Dimming: Non-Dimmable Driver Type: Constant Current - Universal Driver Class: Class 2 Input Voltage (V): 120 - 277 Constant Current (MA): 500 Constant Voltage (V): 2-14

### **RATINGS AND CERTIFICATIONS**

Certified By: UR Listed









## **DTM0090500ES**

#### DESCRIPTION

ERP - ESS010W-0500-18 - 0-10Vdc & Phase [Leading and Trailing Edge @120Vac only] dimming - 9W - 500mA - 120 / 277Vac - LED power supply

### **GENERAL**

Division: Architectural: Components: LED Drivers

#### **PHYSICAL**

Length (mm): 84 Length (in): 3 1/3 Width (mm): 40 Width (in): 1 % 16 Height (mm): 25.2 Height (in): 1 Weight (kg): 0.154 Weight (lbs): 0.339 Fixture Material: Plastic

#### **ELECTRICAL**

Lamp Type: LED

Total Output Wattage (W): 5-9

Dimming: Tri-Mode (Non-Dimming and Phase Dimming (120Vac only) and 0-10V Dimming)

Driver Type: Constant Current - Universal

Driver Class: Class 2

Input Voltage (V): 120 - 277

Constant Current (MA): 500


Constant Voltage (V): 10-18


#### **RATINGS AND CERTIFICATIONS**

Certified By: UR Listed

Code Compliance: Title 24 commercial Installation

IP rating: Dry / Damp









## E9A02200

#### DESCRIPTION


IP68 gel connector  $3x4 \, mm^2$ - IP68 gel connector, suitable for 9.5 -  $12 \, mm \, \emptyset$  cables, max.  $3 \, x4 \, mm^2$ 

### **GENERAL**

Brand: Platek	
Division: Exterior	
PHYSICAL	
Length (mm): 105	
Length (in): 4 1/8	
Width (mm): 24	
Width (in): 15/16	
Height (mm): 44	
Height (in): 1 <sup>3</sup> / <sub>4</sub>	
Fixture Finish: BLK	
Fixture Material: Plastic	

### **RATINGS AND CERTIFICATIONS**

Certified By: Certified for North American Standards









## E9A33600

#### DESCRIPTION

IP68 Gel Connector - 3 x 1.5mm^2

#### GENERAL

Brand: Platek

Division: Exterior

**PHYSICAL** 

Fixture Material: Glass

## **RATINGS AND CERTIFICATIONS**

Certified By: Certified for North American Standards

PROJECT	
YPE	
NOTES	
QUANTITY	
DATE	







## E9A50058

#### DESCRIPTION

Frog - Junction Box for one floodlight, included IP68 Connector for 3x1,5.mm2 cable

### **GENERAL**


Series: Frog
Brand: Platek
Division: Exterior

PHYSICAL
Length (mm): 120
Length (in): 4 ¾
Width (mm): 70
Width (in): 2 ¾
Depth (mm): 50
Depth (in): 1 15/16

### **RATINGS AND CERTIFICATIONS**

Fixture Material: Metal

Certified By: Certified for North American Standards









## E9A50059

#### DESCRIPTION

Frog - Junction Box for Two floodlight, included IP68 Connector for 3x1,5.mm2 cable

### **GENERAL**

Series: Frog
Brand: Platek
Division: Exterior
PHYSICAL
Length (mm): 220
Length (in): 8 11/16
Width (mm): 70
Width (in): 2 <sup>3</sup> / <sub>4</sub>
Depth (mm): 50
Depth (in): 1 15/16

Certified By: Certified for North American Standards IP rating: IP65

Fixture Material: Metal

RATINGS AND CERTIFICATIONS









## **ENCP3**

	ION

Empty Metal Enclosure for Driver - IP20 - Indoor Rated

**GENERAL** 

Division: Architectural

**PHYSICAL** 

Shape: Rectangle

Length (mm): 155

Length (in):  $6\frac{1}{8}$ 

Width (mm): 54


Width (in):  $2\frac{1}{8}$ 

Height (mm): 36 Height (in): 1 \(^{3}\){8}

Screws: A4 stainless steel

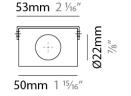
Fixture Material: Metal

RATINGS AND CERTIFICATIONS













## **ENCP4**

	ION

Empty Metal Enclosure for Driver - IP20 - Indoor Rated

**GENERAL** 

Division: Architectural

PHYSICAL

Shape: Rectangle

Length (mm): 92

Length (in):  $3\frac{5}{8}$ 

Width (mm): 68


Width (in): 2 11/16

Height (mm): 40 Height (in): 1 %,6

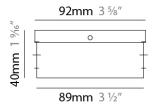
Screws: A4 stainless steel

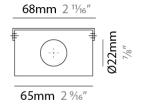
Fixture Material: Metal

RATINGS AND CERTIFICATIONS













## **ENCP6**

DE			

Empty Metal Enclosure for Driver - IP20 - Indoor Rated

**GENERAL** 

Division: Architectural: Components

PHYSICAL

Shape: Rectangle

Length (mm): 178

Length (in): 7

Width (mm): 105


Width (in): 4 1/8

 $\frac{\text{Height (mm): 54}}{\text{Height (in): 2}}$ 

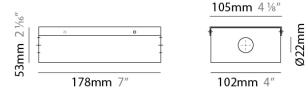
Screws: A4 stainless steel

Fixture Material: Metal

RATINGS AND CERTIFICATIONS











# **LEGEND**

					special LED (upon request) PGB_PGBW_tunable
<u></u>	floor-mounted	¥	pivotable	⊛	special LED (upon request) RGB, RGBW, tunable, gold+, meat+, art+, fashion+
7	wall and ceiling: recessed and surface mounted	C	rotating	0	warm dim / natural dimming LED
$\overline{\uparrow}$	ceiling-mounted and wall-mounted	Œ	illuminate tilted	0	rechargeable battery powered
$\rightarrow$	wall-mounted	I	color of suspension cable		fixture with natural vivid LED (upon request)
Y	omni-directional light distribution	1	length of suspension cable	CRI	color rendering index
$\dot{\Delta}$	direct light distribution		reflector degree selection	(K)	color temperature
X	direct/indirect light distribution	s s	super spot	LM	lumen (luminous flux)
Y	indirect light distribution	*	lens	₩	efficacy (lumens per watt)
	asymmetric light distribution	8	lens pack	UGR	Unified Glare Rating (UGR) range from 5-40
	aura light distribution	0	shine ring	*	marine grade (AISI 316 stainless steel)
R	round wall or ceiling cut-out	0	integrated shine ring with diffuser	<b>3</b>	walk on
Z)	square wall or ceiling cut-out		free individual colors 01-29	<b>②</b>	drive on
4	the supplied jig specifies the cutout dimensions	Ĉ	individual colors: 00 (free of charge), 01-25 (extra charge)	DSC	Dark Sky Compliance
<b>□</b> ←,→	minimum distance (meters) lamp - object	<b>♦</b>	luminaire part to be colored (F1)	Ġ	Americans with Disabilities Act (less than 4" off the wall located between 27"-84" from floor)
$\hat{\pm}$	recessed depth		luminaire part to be colored (F2)		lamp protected against explosion
<u></u>	ceiling thickness in mm	•	luminaire part to be colored (F3)		blown glass using traditional methods by master glass blower
1	ceiling thickness selection		luminaire part to be colored (F4)	<b>●</b> ®	acoustic material
	dimmable DP (phase), DV (0-10V), DD (dali), DS (step-dim)	•	luminaire part to be colored (F5)		protection class I, protection insulation
C. CO	included or excluded LED driver/transformer/ control gear	•	color of 3-circuit adaptor		protection class II, protection insulation
8	separately switchable	$\odot$	indirect diffuser	. <b>.</b>	ETL Certified to UL and CSA Standards
<b>9</b>	sensor	0	direct diffuser	շ (Մը) us	UL Certified to UL and CSA Standards
	remote control	(1)	ball-proof (upon request)	<b>®</b> :	CSA Certified to UL and CSA Standards
9	available upon request	O	accessory	<b>②</b>	Certified for North American Standards

## **IP RATING**

IP20	protected against ingress of solid bodies greater than 12.5mm (finger)
IP33	protected against ingress of solid bodies greater than 2.5mm protected against sprays of water up to 60 degrees from the vertical (rain)
IP40	protected against ingress of solid bodies greater than 1mm (wire) no protection against the ingress of moisture
IP43	protected against ingress of solid bodies greater than 1mm (wire) protected against sprays of water up to 60 degrees from the vertical (rain)
IP44	protected against ingress of solid bodies greater than 1mm (wire) protected against water splashed from all directions
IP54	protected against limited ingress of dust (wet rooms/covered outdoor areas) protected against water splashed from all directions
IP65	protected against ingress of dust protected against jets of water
IP66	protected against ingress of dust protected against powerful jets of water or heavy seas
IP67	protected against ingress of dust protected against immersion of water between 15cm - 1m for 30 minutes
IP68	protected against ingress of dust protected against immersion of water under pressure for long periods

## **IK RATING**

above the surface)

IK02	above the surface)
IK03	protected against 0.35 joules impact (equivalent to 0.25kg mass dropped from 140mm above the surface)
IK04	protected against 0.5 joules impact (equivalent to 0.25kg mass dropped from 200mm above the surface)
IK05	protected against 0.7 joules impact (equivalent to 0.25kg mass dropped from 280mm above the surface)
IKO6	protected against 1 joules impact (equivalent to 0.25kg mass dropped from 400mm above the surface)
IK07	protected against 2 joules impact (equivalent to 0.5kg mass dropped from 400mm above the surface) $$
IKOB	protected against 5 joules impact (equivalent to 1.7kg mass dropped from 300mm above the surface)
IK09	protected against 10 joules impact (equivalent to 5.0kg mass dropped from 200mm above the surface)

protected against 20 joules impact (equivalent to 5.0kg mass dropped from 400mm above the surface)

protected against 0.14 joules impact (equivalent to 0.25kg mass dropped from 56mm

protected against 0.2 joules impact (equivalent to 0.25kg mass dropped from 80mm