

# PROJECT TYPE NOTES QUANTITY DATE

# A86442

## DESCRIPTION

Manhattan 50 Aluminum Profile - Trimless - 420mm / 16 9/16" - Aluminum LED frame and Diffuser included - White

## **GENERAL**

Series: Manhattan
Brand: Panzeri
Division: Architectural
Mounting Type: Trimless
Mounting Location: Ceiling
Subcategory: Profile
PHYSICAL
Shape: Rectangle
Length (mm): 420
Length (in): 16 $\frac{9}{16}$
Width (mm): 85
Width (in): $3\frac{3}{8}$
Height (mm): 56
Height (in): $2\frac{3}{16}$
Light Distribution: Omnidirectional
Weight (kg): 0.69
Weight (lbs): 1.52
Fixture Finish: WHI
Fixture Material: Aluminum

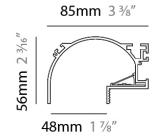
## **ELECTRICAL**

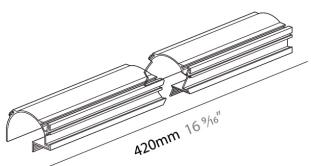
Housing: 425 x 58 mm / 16 3/4" x 2 5/16"

## **RATINGS AND CERTIFICATIONS**

Certified By: Certified for North American Standards











# PROJECT TYPE NOTES QUANTITY DATE

# A86443

### DESCRIPTION

Manhattan 100 Aluminum Profile - Trimless - 920mm / 36 1/4" - Aluminum LED frame and Diffuser included - White

## GENERAL

GENERAL
Series: Manhattan
Brand: Panzeri
Division: Architectural
Mounting Type: Trimless
Mounting Location: Ceiling
Subcategory: Profile
PHYSICAL
Shape: Rectangle
Length (mm): 920
Length (in): 36 1/4

Width (mm): 85	
Width (in): 3 3/8	
Height (mm): 56	
Height (in): 2 ½	
Weight (kg): 1.37	
Weight (lbs): 3.02	

Weight (lbs): 3.02
Fixture Finish: WHI
Fixture Material: Aluminum

ELECTRICAL

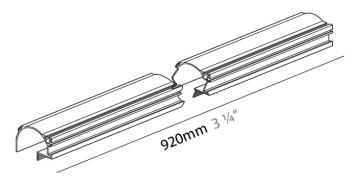
Housing: 925 x 58 mm / 36 7/16" x 2 5/16"

## **RATINGS AND CERTIFICATIONS**

Certified By: Certified for North American Standards











# PROJECT TYPE NOTES QUANTITY DATE

# A86444

## DESCRIPTION

Manhattan 200 Aluminum Profile - Trimless - 1920mm / 75 9/16" - Aluminum LED frame and Diffuser included - White

### **GENERAL**

Series: Manhattan Brand: Panzeri Division: Architectural

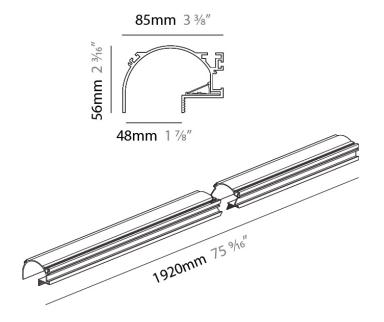
Mounting Type: Trimless Mounting Location: Ceiling Subcategory: Profile PHYSICAL Shape: Rectangle Length (mm): 1920 Length (in): 75 % Width (mm): 85 Width (in): 3 3/8 Height (mm): 56 Height (in): 2 1/16 Light Distribution: Omnidirectional Weight (kg): 2.63 Weight (lbs): 5.79 Fixture Finish: WHI / BLK / GLF / SLF / CLF Fixture Material: Aluminum **ELECTRICAL** 

Housing: 1925 x 58 mm / 75 13/16" x 2 5/16"

## RATINGS AND CERTIFICATIONS

Certified By: Certified for North American Standards









# PROJECT TYPE NOTES QUANTITY DATE

# A86445

## **DESCRIPTION**

Manhattan 300 Aluminum Profile - Trimless - 2920mm / 115" - Aluminum LED frame and Diffuser included - White

## **GENERAL**

Series: Manhattan
Brand: Panzeri
Division: Architectural
Mounting Type: Trimless
Mounting Location: Ceiling
Subcategory: Profile
PHYSICAL
Shape: Rectangle
Length (mm): 2920
Length (in): 115
Width (mm): 85
Width (in): 3 3/8
Height (mm): 56

Light Distribution: Omnidirectional Weight (kg): 4.13

Weight (lbs): 9.10
Fixture Finish: WHI
Fixture Material: Aluminum

## **ELECTRICAL**

Height (in): 2 1/16

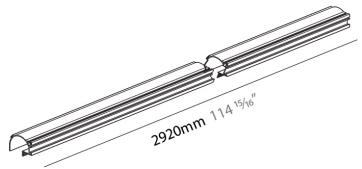
Housing: 2925 x 58 mm / 115 3/16" x 2 5/16"

## **RATINGS AND CERTIFICATIONS**

Certified By: Certified for North American Standards
IP rating: IP20











# PROJECT TYPE NOTES QUANTITY DATE


# A86447

## **DESCRIPTION**

U90 1 - Left Turn - Angle 1 - 78mm / 3" - Aluminum Corner Joint 90° - Wall - Ceiling

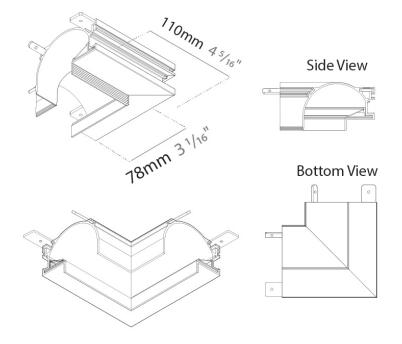
## **GENERAL**

Series: Manhattan Brand: Panzeri Division: Architectural Mounting Type: Trimless Mounting Location: Ceiling Subcategory: Profile PHYSICAL Shape: Rectangle Length (mm): 110 Length (in): 4 1/16 Width (mm): 110 Width (in): 4 1/16 Height (mm): 56 Height (in): 2 1/16 Light Distribution: Omnidirectional Fixture Finish: WHI / GLF / SLF / CLF Fixture Material: Aluminum



## **RATINGS AND CERTIFICATIONS**

Certified By: Certified for North American Standards







# PROJECT TYPE NOTES QUANTITY DATE

# A86448

### DESCRIPTION

U90 2 - Right Turn - Angle 2 - 78mm / 3" - Aluminum Corner Joint  $90^{\circ}$  - Wall - Ceiling

## **GENERAL**


Series: Manhattan Brand: Panzeri Division: Architectural Mounting Type: Trimless Mounting Location: Ceiling Subcategory: Profile PHYSICAL Shape: Rectangle Length (mm): 110 Length (in): 4 1/16 Width (mm): 110 Width (in): 4 1/16 Height (mm): 56 Height (in): 2 1/16 Light Distribution: Omnidirectional Fixture Finish: WHI / GLF / SLF / CLF

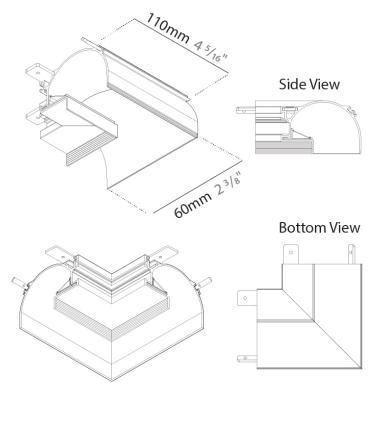
## **RATINGS AND CERTIFICATIONS**

Fixture Material: Aluminum

 $\underline{\hbox{Certified By: Certified for North American Standards}}$ 

IP rating: IP20







Page 6/16



# PROJECT TYPE NOTES QUANTITY DATE

# A86449


### DESCRIPTION

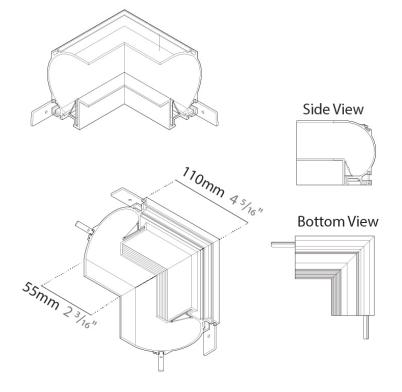
U90 3 - Inside Corner- Angle 3 - 78mm / 3" - Aluminum Corner Joint 90° - Wall to Wall / Wall to Ceiling

### **GENERAL**

Series: Manhattan Brand: Panzeri Division: Architectural Mounting Type: Trimless Mounting Location: Ceiling Subcategory: Profile **PHYSICAL** Shape: Rectangle











# PROJECT TYPE NOTES QUANTITY DATE

# A86450

## **DESCRIPTION**


U90 4 - Outside Corner - Angle 4 - 78mm / 3" - Aluminum Corner Joint 90° - Wall to Wall / Wall to Ceiling

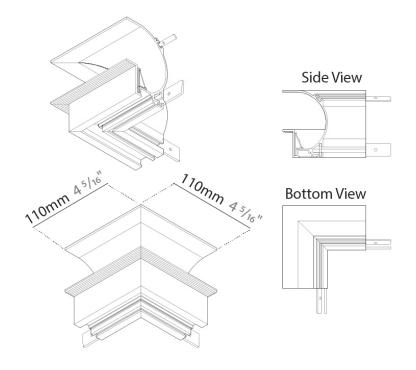
### **GENERAL**

Series: Manhattan Brand: Panzeri Division: Architectural Mounting Type: Trimless Mounting Location: Ceiling Subcategory: Profile **PHYSICAL** Shape: Rectangle Length (mm): 110 Length (in): 4 1/16 Width (mm): 100 Width (in): 4 1/16 Height (mm): 56 Height (in): 2 1/16 Light Distribution: Omnidirectional Fixture Finish: WHI / GLF / SLF / CLF Fixture Material: Aluminum

## **RATINGS AND CERTIFICATIONS**

Certified By: Certified for North American Standards
IP rating: IP20









# PROJECT TYPE NOTES QUANTITY DATE

# A86451

DESCRIPTION	
Linear junctions - One pair	
GENERAL	

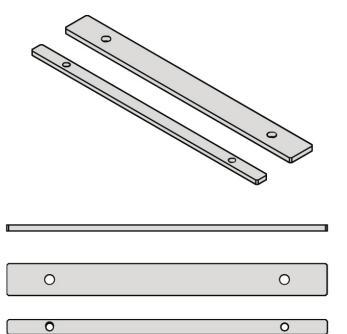
GENE	KAL
C	M I-

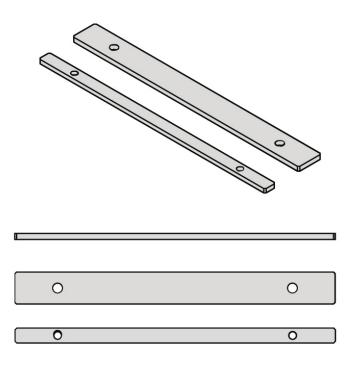
GENERAL
Series: Manhattan
Brand: Panzeri
Division: Architectural
Mounting Type: Trimless
Mounting Location: Ceiling
Subcategory: Profile
PHYSICAL
Shape: Rectangle

Fixture Material: Aluminum	
	_

# **RATINGS AND CERTIFICATIONS**

Certified By: Certified for North American Standards









PROJECT		
TYPE		
NOTES		
QUANTITY		
DATE		

# A86452

DESCRIPTION
-------------

Brackets for false ceiling installation - One pair (A1, A2)

#### GENERAL

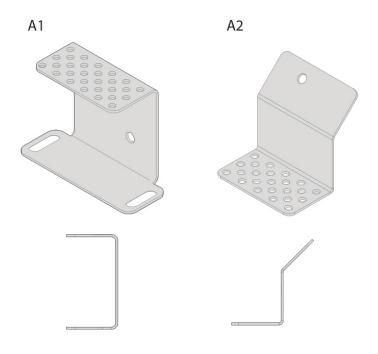
GENERAL	
Series: Manhattan	
Brand: Panzeri	
Division: Architectural	
Mounting Type: Trimless	
Mounting Location: Ceiling	
Subcategory: Profile	

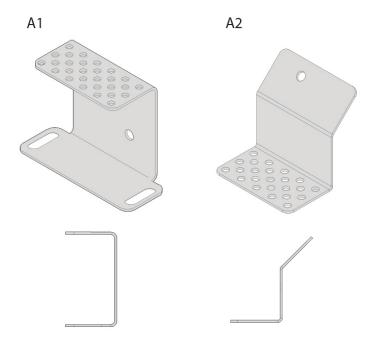
## **PHYSICAL**

Shape: Rectangle Fixture Material: Aluminum

# RATINGS AND CERTIFICATIONS

Certified By: Certified for North American Standards









# PROJECT TYPE NOTES QUANTITY DATE

# A86453

## DESCRIPTION

Brackets for flush wall installation - One pair (A1, A3)

## GENERAL

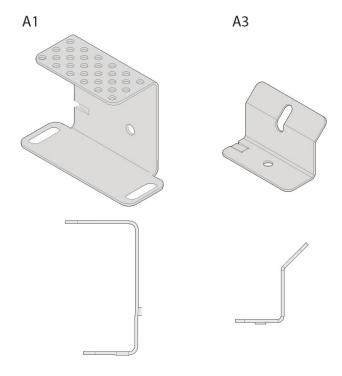
OENEIGIE	
Series: Manhattan	
Brand: Panzeri	
Division: Architectural	
Mounting Type: Trimless	
Mounting Location: Ceiling	
Subcategory: Profile	

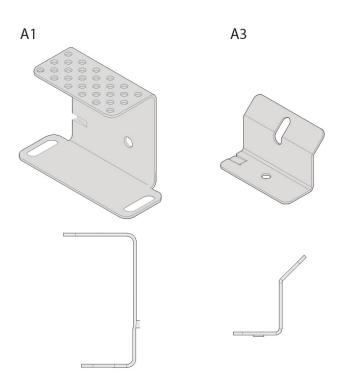
### **PHYSICAL**

Shape: Rectangle Fixture Material: Aluminum

## **RATINGS AND CERTIFICATIONS**

Certified By: Certified for North American Standards









# PROJECT TYPE NOTES QUANTITY DATE

# A86454

### DESCRIPTION

Plate for hanging from ceiling - One piece (A4)

## GENERAL

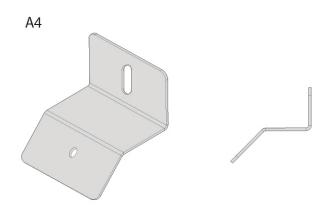
CENTERCE
Series: Manhattan
Brand: Panzeri
Division: Architectural
Mounting Type: Trimless
Mounting Location: Ceiling
Subcategory: Profile

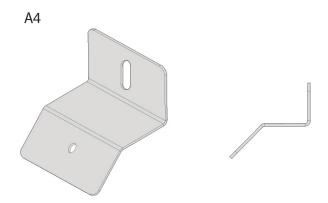
## **PHYSICAL**

Shape: Rectangle Fixture Material: Aluminum

# RATINGS AND CERTIFICATIONS

 $\underline{\hbox{Certified By: Certified for North American Standards}}$ 









# A86455

## **DESCRIPTION**

End caps with screws - One pair

## GENERAL

Series: Manhattan
Brand: Panzeri
Division: Architectural
Mounting Type: Trimless
Mounting Location: Ceiling
Subcategory: Profile

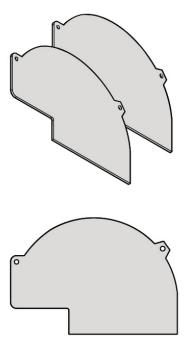
## **PHYSICAL**

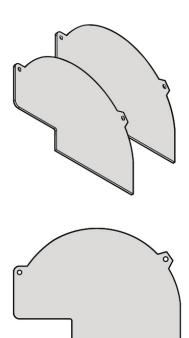
Shape: Rectangle	
Fixture Finish: WHI / GLF / SLF / CLF	
Fixture Material: Aluminum	

# RATINGS AND CERTIFICATIONS

Certified By: Certified for North American Standards IP rating: IP20

PROJECT		
TYPE		
NOTES		
QUANTITY		
DATE		









# A86456

Brand: Panzeri

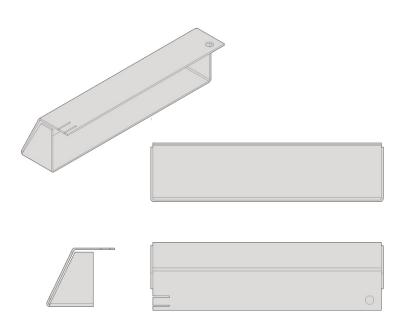
**PHYSICAL** 

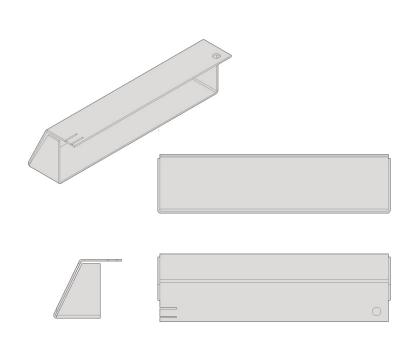
DESCRIPTION	
Power compartment with screws - 0	
GENERAL	
Series: Manhattan	

Division: Architectural	
Mounting Type: Trimless	
Mounting Location: Ceiling	
Subcategory: Profile	

Shape: Rectangle	
Fixture Material: Aluminum	

RATINGS AND CERTIFICATIONS					
Certified By: Certified for North American Standards					
IP rating: IP20					









# **A8MAN-TRI-SYS COMPONENTS**

# TT300024V

### DESCRIPTION

LED Tape - LLE FLEX 8x5000 15W-1800lm/m 830 SNC, CRI>80, 24V - 3000K (Can be cut every 50mm)

## **GENERAL**

Division: Architectural

### **PHYSICAL**

Length (mm): 3000mm / 118 1/8"

## **ELECTRICAL**

Total Output Wattage (W): 68W (22.6W/m / 6.9W/ft)

#### I FD

Nominal Lumen (lm): 5168lm (1716lm/m / 525lm/ft)









# **A8MAN-TRI-SYS COMPONENTS**

PROJECT			
TYPE			
NOTES			
QUANTITY			
DATE			

# **LEGEND**

100				-	1 1 1 5 1 1 1 1 1 1 1 1 1 1 1 1 1 1 1 1
<u></u>	floor-mounted	¥	pivotable	⊛	special LED (upon request) RGB, RGBW, tunable, gold+, meat+, art+, fashion+
7	wall and ceiling: recessed and surface mounted	C	rotating	0	warm dim / natural dimming LED
$\uparrow$	ceiling-mounted and wall-mounted	Œ	illuminate tilted	0	rechargeable battery powered
$\rightarrow$	wall-mounted	I	color of suspension cable	in the second	fixture with natural vivid LED (upon request)
Y	omni-directional light distribution	1	length of suspension cable	CRI	color rendering index
À	direct light distribution	Δ	reflector degree selection	<b>℃</b>	color temperature
X	direct/indirect light distribution	s s	super spot	(LM)	lumen (luminous flux)
Y	indirect light distribution	*	lens	₩	efficacy (lumens per watt)
	asymmetric light distribution	8	lens pack	UGR	Unified Glare Rating (UGR) range from 5-40
$\overline{\Lambda}$	aura light distribution	0	shine ring	*	marine grade (AISI 316 stainless steel)
R	round wall or ceiling cut-out	$\odot$	integrated shine ring with diffuser	30	walk on
$\Box$	square wall or ceiling cut-out		free individual colors 01-29	<b>②</b>	drive on
4	the supplied jig specifies the cutout dimensions	Ĉ	individual colors: 00 (free of charge), 01-25 (extra charge)	DSC	Dark Sky Compliance
<b>□</b> ←,→	minimum distance (meters) lamp - object	<b>♦</b>	luminaire part to be colored (F1)	Ġ	Americans with Disabilities Act (less than 4" off the wall located between 27"-84" from floor)
$\hat{\pm}$	recessed depth		luminaire part to be colored (F2)		lamp protected against explosion
<u></u>	ceiling thickness in mm		luminaire part to be colored (F3)	4	blown glass using traditional methods by master glass blower
1	ceiling thickness selection		luminaire part to be colored (F4)	<b>(</b> )	acoustic material
	dimmable DP (phase), DV (0-10V), DD (dali), DS (step-dim)	•	luminaire part to be colored (F5)		protection class I, protection insulation
	included or excluded LED driver/transformer/ control gear	•	color of 3-circuit adaptor		protection class II, protection insulation
8	separately switchable	$\odot$	indirect diffuser		ETL Certified to UL and CSA Standards
<b>•</b>	sensor	0	direct diffuser	շ <b>(</b> Մ) սո	UL Certified to UL and CSA Standards
	remote control	1	ball-proof (upon request)	<b>(II</b> )	CSA Certified to UL and CSA Standards
9	available upon request	O	accessory	<b>Z</b>	Certified for North American Standards

# **IP RATING**

IP20	protected against ingress of solid bodies greater than 12.5mm (finger)
IP33	protected against ingress of solid bodies greater than 2.5mm protected against sprays of water up to 60 degrees from the vertical (rain)
IP40	protected against ingress of solid bodies greater than 1mm (wire) no protection against the ingress of moisture
IP43	protected against ingress of solid bodies greater than 1mm (wire) protected against sprays of water up to 60 degrees from the vertical (rain)
IP44	protected against ingress of solid bodies greater than 1mm (wire) protected against water splashed from all directions
IP54	protected against limited ingress of dust (wet rooms/covered outdoor areas) protected against water splashed from all directions
IP65	protected against ingress of dust protected against jets of water
IP66	protected against ingress of dust protected against powerful jets of water or heavy seas
IP67	protected against ingress of dust protected against immersion of water between 15cm - 1m for 30 minutes
IP68	protected against ingress of dust protected against immersion of water under pressure for long periods

# **IK RATING**

above the surface)

	above the samace)
IK03	protected against 0.35 joules impact (equivalent to 0.25kg mass dropped from 140mm above the surface)
IK04	protected against 0.5 joules impact (equivalent to 0.25kg mass dropped from 200mm above the surface)
IK05	protected against 0.7 joules impact (equivalent to 0.25kg mass dropped from 280mm above the surface)
IKO6	protected against 1 joules impact (equivalent to $0.25 kg$ mass dropped from $400 mm$ above the surface)
1K07	protected against 2 joules impact (equivalent to 0.5kg mass dropped from 400mm above the surface) $$
IKOB	protected against 5 joules impact (equivalent to 1.7kg mass dropped from 300mm above the surface)
(K09)	protected against 10 joules impact (equivalent to 5.0kg mass dropped from 200mm above the surface)

protected against 20 joules impact (equivalent to 5.0kg mass dropped from 400mm above the surface)

protected against 0.14 joules impact (equivalent to 0.25kg mass dropped from 56mm

protected against 0.2 joules impact (equivalent to 0.25kg mass dropped from 80mm above the surface)