

PROJECT TYPE NOTES QUANTITY DATE

A35767-

DESCRIPTION

Magiq Pro - Wallwash - 480mm - 10.9W LED (Zhaga Standard) -2700K / 3000K / 4000K

GENERAL

Series: Magiq Pro Subseries: Magiq Pro Wallwash Brand: Prolicht Division: Architectural Mounting Type: Recessed Mounting Location: Ceiling

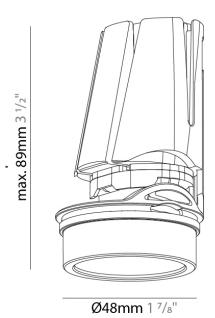
Subcategory: Modular PHYSICAL Shape: Round Diameter (mm): 48 Diameter (in): 1 1/8 Height (mm): 89 Height (in): 3 1/2 Min. Recessing Depth (mm): 105 Min. Recessing Depth (in): 4 1/8 Light Distribution: Adjustable / Downlight Weight (kg): 0.181 Weight (lbs): 0.4 Fixture Finish: WHI / BLK Fixture Material: Aluminum

ELECTRICAL Input Wattage Range: 10 - 19 W Lamp Type: LED (Zhaga Standard) Input Wattage (W): 10.9 Total Output Wattage (W): 9.1 Dimming: Non-Dimming / Phase Dimming (120Vac only) / 0-10V Dimming Driver Included: No Driver Location: Remote Driver Type: Constant Current - Universal Driver Class: Class 2 Input Voltage (V): 120 - 277 Constant Current (MA): 500 LED

Delivered Lumen Range: 500 - 999 lm Color Temperature (°K): 2700/3000/4000/Tunable White Max. Delivered Lumen (lm): 856 / 900 / 912 / 532 Nominal Lumen (lm): 1016 / 1068 / 1082 / 810 CRI: >90 CRI Lamp Life (hrs): 50000 OPTICAL Adjustability: Rotational 350°; Tilt 13°

RATINGS AND CERTIFICATIONS









ROJECT
TYPE
NOTES
QUANTITY
DATE

A35768-

DESCRIPTION

Magiq Pro - Spot - 480mm - 9W LED (Zhaga Standard) - 2700K / 3000K / 4000K - Reflector 14°

GENERAL

Series: Magiq Pro
Subseries: Magiq Pro
Brand: Prolicht
Division: Architectural
Mounting Type: Recessed
Mounting Location: Ceiling
Subcategory: Modular

Mounting Location: Ceiling
Subcategory: Modular

PHYSICAL
Shape: Round
Diameter (mm): 48
Diameter (in): 1½
Height (mm): 89
Height (in): 3½
Min. Recessing Depth (mm): 105
Min. Recessing Depth (in): 4½
Light Distribution: Adjustable / Downlight
Weight (kg): 0.184
Weight (lbs): 0.4
Fixture Finish: WHI / BLK

Fixture Finish: WHI / BLK

Fixture Material: Aluminum Die Cast

ELECTRICAL

Input Wattage Range: 1 - 9 W

Lamp Type: LED (Zhaga Standard)

Input Wattage (W): 9

Total Output Wattage (W): 8.1

Dimming: Tri-Mode (Non-Dimming and Phase Dimming (120Vac only) and 0-10V Dimming)

Driver Included: No

Driver Location: Remote

Driver Type: Constant Current - Universal

Driver Class: Class 2

Input Voltage (V): 120 - 277

Constant Current (MA): 225

Constant Voltage (V): 37.5

LED

Delivered Lumen Range: 100 - 499 Im

Delivered Lumen Range: 100 - 499 lm

Color Temperature (°K): 2700 / 3000 / 4000

Max. Delivered Lumen (lm): 313 / 333 / 349

Nominal Lumen (lm): 658 / 700 / 734

CRI: >90 CRI

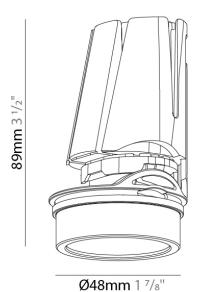
Lamp Life (hrs): 50000

OPTICAL Reflector°: 14

Adjustability: Rotational 350°; Tilt 13°

RATINGS AND CERTIFICATIONS















PROJECT TYPE NOTES QUANTITY DATE

A35769-

DESCRIPTION

Magiq Pro - 480mm - 10.9W LED (Zhaga Standard) - 2700K / 3000K / 4000K - Reflector: $34^\circ/52^\circ$ / 68° - Lens - No Lens / Linear Spread Lens / Spread Lens / Honeycomb Louvre

GENERAL

Series: Magiq Pro
Subseries: Magiq Pro
Brand: Prolicht
Division: Architectural
Mounting Type: Recessed
Mounting Location: Ceiling
Subcategory: Modular

Subcategory: Modular

PHYSICAL

Shape: Round

Diameter (mm): 48

Diameter (in): 1 ½

Height (mm): 89

Height (in): 3 ½

Min. Recessing Depth (mm): 105

Min. Recessing Depth (in): 4 ½

Light Distribution: Adjustable / Downlight

Weight (kg): 0.181

Weight (lbs): 0.4

Fixture Finish: WHI / BLK

Fixture Material: Aluminum Die Cast

ELECTRICAL

Input Wattage Range: 10 - 19 W
Lamp Type: LED (Zhaga Standard)
Input Wattage (W): 10.9
Total Output Wattage (W): 9.1
Dimming: Non-Dimming / Phase Dimming (120Vac only) / 0-10V
Dimming
Driver Included: No
Driver Location: Remote
Driver Type: Constant Current - Universal
Driver Class: Class 2
Input Voltage (V): 120 - 277
Constant Current (MA): 500

LED

Delivered Lumen Range: 500 - 999 lm

Color Temperature (°K): 2700/3000/4000/Tunable White

Max. Delivered Lumen (lm): 886 / 931 / 944 / 696

Nominal Lumen (lm): 1016 / 1068 / 1082 / 810

CRI: >90 CRI

Lamp Life (hrs): 50000

OPTICAL

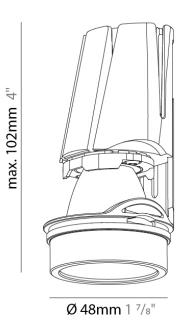
Reflector°: 34 / 52 / 68

Optic^o: No Lens / Linear Spread Lens / Spread Lens / Honeycomb Louvre

Adjustability: Rotational 350°; Tilt 13°

RATINGS AND CERTIFICATIONS















PROJECT TYPE NOTES QUANTITY DATE

A35770-

DESCRIPTION

Magiq Pro - Wallwash IP44 - 480mm - 10.9W LED (Zhaga

Standard) - 2700K / 3000K / 4000K

GENERAL

Series: Magiq Pro
Subseries: Magiq Pro Wallwash
Brand: Prolicht
Division: Architectural
Mounting Type: Recessed
Mounting Location: Ceiling

Subcategory: Modular

PHYSICAL

Shape: Round

Diameter (mm): 48

Diameter (in): 1 ½

Height (mm): 89

Height (in): 3 ½

Min. Recessing Depth (mm): 105

Min. Recessing Depth (in): 4 ½

Light Distribution: Adjustable / Downlight

Weight (kg): 0.185

Weight (lbs): 0.41

Fixture Finish: WHI / BLK

ELECTRICAL

Fixture Material: Aluminum

Input Wattage Range: 10 - 19 W
Lamp Type: LED (Zhaga Standard)
Input Wattage (W): 10.9
Total Output Wattage (W): 9.1
Dimming: Non-Dimming / Phase Dimming (120Vac only) / 0-10V
Dimming
Driver Included: No
Driver Location: Remote
Driver Type: Constant Current - Universal
Driver Class: Class 2
Input Voltage (V): 120 - 277
Constant Current (MA): 500
Constant Voltage (V): 18

LED

Delivered Lumen Range: 500 - 999 lm

Color Temperature (°K): 2700/3000/4000/Tunable White

Max. Delivered Lumen (lm): 856 / 900 / 912 / 492

Nominal Lumen (lm): 1016 / 1068 / 1082 / 810

CRI: >90 CRI

Lamp Life (hrs): 50000

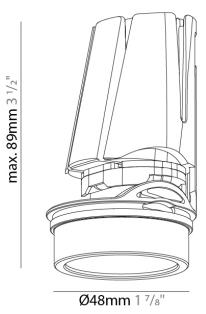
OPTICAL

Adjustability: Rotational 350°; Tilt 13°

RATINGS AND CERTIFICATIONS

Certified By: CSA Certified to UL and CSA Standards









PROJECT TYPE NOTES QUANTITY DATE

A35771-

DESCRIPTION

Magiq Pro - IP44 - 480mm - 10.9W LED (Zhaga Standard) - 2700K / 3000K / 4000K - Beam Angle 14° - Dimmable

GENERAL

Series: Magiq Pro
Subseries: Magiq Pro
Brand: Prolicht
Division: Architectural
Mounting Type: Recessed
Mounting Location: Ceiling
Subcategory: Modular
PHYSICAL

Subcategory: Modular

PHYSICAL

Shape: Round

Diameter (mm): 48

Diameter (in): 1 ½

Height (mm): 89

Height (in): 3 ½

Min. Recessing Depth (mm): 105

Min. Recessing Depth (in): 4 ½

Light Distribution: Adjustable / Downlight

Weight (kg): 0.184

Weight (lbs): 0.4

Fixture Finish: WHI / BLK

Weight (Ibs): 0.4

Fixture Finish: WHI / BLK

Fixture Material: Aluminum Die Cast

ELECTRICAL

Input Wattage Range: 1 - 9 W

Lamp Type: LED (Zhaga Standard)

Input Wattage (W): 9

Total Output Wattage (W): 8.1

Dimming: Tri-Mode (Non-Dimming and Phase Dimming (120Vac only) and 0-10V Dimming)

Driver Included: No

Driver Location: Remote

Driver Type: Constant Current - Universal

Driver Class: Class 2

Input Voltage (V): 120 - 277

Constant Current (MA): 225

Constant Voltage (V): 37.5

LED

Delivered Lumen Range: 100 - 499 lm

Color Temperature (°K): 2700 / 3000 / 4000

Max. Delivered Lumen (Im): 313 / 333 / 349

LED

Delivered Lumen Range: 100 - 499 lm

Color Temperature (°K): 2700 / 3000 / 4000

Max. Delivered Lumen (lm): 313 / 333 / 349

Nominal Lumen (lm): 658 / 700 / 734

CRI: >90 CRI

Lamp Life (hrs): 50000

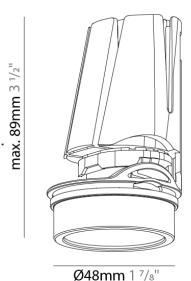
OPTICAL

OPTICAL Reflector°: 14

Adjustability: Rotational 350°; Tilt 13°

RATINGS AND CERTIFICATIONS









I NOSECI			
TYPE			
NOTES			
QUANTITY			
DATE			

A35772-

DESCRIPTION

Magiq Pro - IP44 - 480mm - 10.9W LED (Zhaga Standard) - 2700K / 3000K / 4000K - Reflectors 34°/ 52° / 68° - Lens: No Lens / Linear Spread Lens / Spread Lens / Honeycomb Louvre

GENERAL

Series: Magiq Pro
Subseries: Magiq Pro
Brand: Prolicht
Division: Architectural
Mounting Type: Recessed
Mounting Location: Ceiling
Subcategory: Modular

Subcategory: Modular

PHYSICAL

Shape: Round

Diameter (mm): 48

Diameter (in): 1 ½

Height (mm): 89

Height (in): 3 ½

Min. Recessing Depth (mm): 105

Min. Recessing Depth (in): 4 ½

Light Distribution: Adjustable / Downlight

Weight (kg): 0.181

Weight (lbs): 0.4

Fixture Finish: WHI / BLK

Fixture Material: Aluminum Die Cast

ELECTRICAL

Input Wattage Range: 10 - 19 W
Lamp Type: LED (Zhaga Standard)
Input Wattage (W): 10.9
Total Output Wattage (W): 9.1
Dimming: Non-Dimming / Phase Dimming (120Vac only) / 0-10V
Dimming
Driver Included: No
Driver Location: Remote
Driver Type: Constant Current - Universal
Driver Class: Class 2
Input Voltage (V): 120 - 277
Constant Current (MA): 500
Constant Voltage (V): 18

LED

Delivered Lumen Range: 500 - 999 lm

Color Temperature (°K): 2700/3000/4000/Tunable White

Max. Delivered Lumen (lm): 835 / 878 / 889 / 655

Nominal Lumen (lm): 1016 / 1068 / 1082 / 810

CRI: >90 CRI

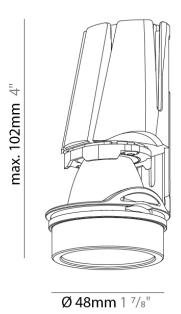
Lamp Life (hrs): 50000

OPTICAL

Reflector°: 34 / 52 / 68
Optic°: No Lens / Linear Spread Lens / Spread Lens / Honeycomb Louvre
Adjustability: Rotational 350°; Tilt 13°

RATINGS AND CERTIFICATIONS















PROJECT
YPE
IOTES
QUANTITY
DATE

A380152-

DESCRIPTION

Holder Finish: WHI / BLK Fixture Material: Aluminum

IP rating: IP20

RATINGS AND CERTIFICATIONS

Magiq Pro - Recessing Frame - 60mm x 60mm

GENERAL

Series: Magiq Pro
Subseries: Magiq Pro
Brand: Prolicht
Division: Architectural
Mounting Type: Recessed
Mounting Location: Ceiling
Subcategory: Modular

Subseries: Magiq Pro
Brand: Prolicht
Division: Architectural
Mounting Type: Recessed
Mounting Location: Ceiling
Subcategory: Modular
PHYSICAL
Shape: Square
Length (mm): 60
Length (in): $2\frac{3}{8}$
Width (mm): 60
Width (in): 2 3/8
Height (mm): 30
Height (in): $1\frac{3}{16}$
Ceiling Thickness (mm): 10 / 12.5 / 15 / 25
Ceiling Thickness (in): 3/8 or 1/2 or 9/16 or 1
Weight (kg): 0.04
Weight (lbs): 0.09
Fixture Finish: SSR / BKV / CWI / CRY / HAB / LAG / UFT / ITA / RUA / RUR / MIC / FTG / MYG / TWT / LOD / PUS / FRO / FUP / KIA / POP / BLS / SPG / MEY / GOH / GUM / CHC / COM / ABZ / JAG / OBR / MOS / ROR

Cut-out Measurements: 62mm / 2 7/16" x 62mm / 2 7/16"

Certified By: CSA Certified to UL and CSA Standards



69mm 2 11/16" 60mm 2 3/8"







PROJECT			
TYPE			
NOTES			
QUANTITY			
DATE			

A380153-

DESCRIPTION

Magiq Pro - Recessing Frame - 114mm x 60mm

GENERAL

Series: Magiq Pro	
Subseries: Magiq Pro	
Brand: Prolicht	
Division: Architectural	
Mounting Type: Recessed	
Mounting Location: Ceiling	
Subcategory: Modular	

Brand: Prolicht
Division: Architectural
Mounting Type: Recessed
Mounting Location: Ceiling
Subcategory: Modular
PHYSICAL
Shape: Square
Length (mm): 114
Length (in): 4 ½
Width (mm): 60
Width (in): 2 3/8
Height (mm): 30
Height (in): 1 ³ / ₁₆
Ceiling Thickness (mm): 10 / 12.5 / 15 / 25
Ceiling Thickness (in): 3/8 or 1/2 or 9/16 or 1
Weight (kg): 0.061
Weight (lbs): 0.13
Fixture Finish: SSR / BKV / CWI / CRY / HAB / LAG / UFT / ITA / RUA / RUR / MIC / FTG / MYG / TWT / LOD / PUS / FRO / FUP / KIA / POP / BLS / SPG / MEY / GOH / GUM / CHC / COM / ABZ / JAG / OBR / MOS / ROR


Holder Finish: WHI / BLK

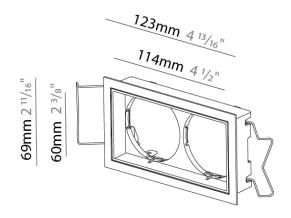
Fixture Material: Aluminum

Cut-out Measurements: 116mm / 4 9/16" x 62mm / 2 7/16"

RATINGS AND CERTIFICATIONS

Certified By: CSA Certified to UL and CSA Standards











	DJECT	
	PE	
Ī	TES	
-	ANTITY	
Ī	TE	

A380154-

DESCRIPTION

Magiq Pro - Recessing Frame - 168mm x 60mm

GENERAL

Series: Magiq Pro
Subseries: Magiq Pro
Brand: Prolicht
Division: Architectural
Mounting Type: Recessed
Mounting Location: Ceiling
Subcategory: Modular

Division: Architectural Mounting Type: Recessed Mounting Location: Ceiling Subcategory: Modular PHYSICAL Shape: Square Length (mm): 168 Length (in): 6	Brand: Prolicht
Mounting Location: Ceiling Subcategory: Modular PHYSICAL Shape: Square Length (mm): 168 Length (in): 6 % Width (mm): 60 Width (in): 2 % Height (mm): 30 Height (in): 1 3/16 Ceiling Thickness (mm): 10 / 12.5 / 15 / 25 Ceiling Thickness (in): 3/8 or 1/2 or 9/16 or 1 Weight (kg): 0.081 Weight (lbs): 0.18 Fixture Finish: SSR / BKV / CWI / CRY / HAB / LAG / UFT / ITA / RUA / RUR / MIC / FTG / MYG / TWT / LOD / PUS / FRO / FUP / KIA / POP /	Division: Architectural
Subcategory: Modular PHYSICAL Shape: Square Length (mm): 168 Length (in): 6	Mounting Type: Recessed
PHYSICAL Shape: Square Length (mm): 168 Length (in): 6 $\frac{5}{8}$ Width (mm): 60 Width (in): 2 $\frac{3}{8}$ Height (mm): 30 Height (in): 1 $\frac{3}{16}$ Ceiling Thickness (mm): 10 / 12.5 / 15 / 25 Ceiling Thickness (in): 3/8 or 1/2 or 9/16 or 1 Weight (kg): 0.081 Weight (lbs): 0.18 Fixture Finish: SSR / BKV / CWI / CRY / HAB / LAG / UFT / ITA / RUA / RUR / MIC / FTG / MYG / TWT / LOD / PUS / FRO / FUP / KIA / POP /	Mounting Location: Ceiling
Shape: Square Length (mm): 168 Length (in): 6 $\frac{5}{6}$ Width (mm): 60 Width (in): 2 $\frac{3}{6}$ Height (mm): 30 Height (in): 1 $\frac{3}{16}$ Ceiling Thickness (mm): 10 / 12.5 / 15 / 25 Ceiling Thickness (in): 3/8 or 1/2 or 9/16 or 1 Weight (kg): 0.081 Weight (lbs): 0.18 Fixture Finish: SSR / BKV / CWI / CRY / HAB / LAG / UFT / ITA / RUA / RUR / MIC / FTG / MYG / TWT / LOD / PUS / FRO / FUP / KIA / POP /	Subcategory: Modular
Length (mm): 168 Length (in): $6^{\frac{5}{8}}$ Width (mm): 60 Width (in): $2^{\frac{3}{8}}$ Height (mm): 30 Height (in): $1^{\frac{3}{16}}$ Ceiling Thickness (mm): $10 / 12.5 / 15 / 25$ Ceiling Thickness (in): $3/8$ or $1/2$ or $9/16$ or 1 Weight (kg): 0.081 Weight (lbs): 0.18 Fixture Finish: SSR / BKV / CWI / CRY / HAB / LAG / UFT / ITA / RUA / RUR / MIC / FTG / MYG / TWT / LOD / PUS / FRO / FUP / KIA / POP /	PHYSICAL
Length (in): 6 $\frac{5}{8}$ Width (mm): 60 Width (in): 2 $\frac{3}{8}$ Height (mm): 30 Height (in): 1 $\frac{3}{16}$ Ceiling Thickness (mm): 10 / 12.5 / 15 / 25 Ceiling Thickness (in): 3/8 or 1/2 or 9/16 or 1 Weight (kg): 0.081 Weight (lbs): 0.18 Fixture Finish: SSR / BKV / CWI / CRY / HAB / LAG / UFT / ITA / RUA / RUR / MIC / FTG / MYG / TWT / LOD / PUS / FRO / FUP / KIA / POP /	Shape: Square
Width (mm): 60 Width (in): 2 $\frac{3}{8}$ Height (mm): 30 Height (in): 1 $\frac{3}{16}$ Ceiling Thickness (mm): 10 / 12.5 / 15 / 25 Ceiling Thickness (in): 3/8 or 1/2 or 9/16 or 1 Weight (kg): 0.081 Weight (lbs): 0.18 Fixture Finish: SSR / BKV / CWI / CRY / HAB / LAG / UFT / ITA / RUA / RUR / MIC / FTG / MYG / TWT / LOD / PUS / FRO / FUP / KIA / POP /	Length (mm): 168
Width (in): 2 $\frac{3}{8}$ Height (mm): 30 Height (in): 1 $\frac{3}{16}$ Ceiling Thickness (mm): 10 / 12.5 / 15 / 25 Ceiling Thickness (in): 3/8 or 1/2 or 9/16 or 1 Weight (kg): 0.081 Weight (lbs): 0.18 Fixture Finish: SSR / BKV / CWI / CRY / HAB / LAG / UFT / ITA / RUA / RUR / MIC / FTG / MYG / TWT / LOD / PUS / FRO / FUP / KIA / POP /	Length (in): $6\frac{5}{8}$
Height (mm): 30 Height (in): 1 3 / ₁₆ Ceiling Thickness (mm): 10 / 12.5 / 15 / 25 Ceiling Thickness (in): 3/8 or 1/2 or 9/16 or 1 Weight (kg): 0.081 Weight (lbs): 0.18 Fixture Finish: SSR / BKV / CWI / CRY / HAB / LAG / UFT / ITA / RUA / RUR / MIC / FTG / MYG / TWT / LOD / PUS / FRO / FUP / KIA / POP /	Width (mm): 60
Height (in): 1 $\frac{3}{16}$ Ceiling Thickness (mm): 10 / 12.5 / 15 / 25 Ceiling Thickness (in): 3/8 or 1/2 or 9/16 or 1 Weight (kg): 0.081 Weight (lbs): 0.18 Fixture Finish: SSR / BKV / CWI / CRY / HAB / LAG / UFT / ITA / RUA / RUR / MIC / FTG / MYG / TWT / LOD / PUS / FRO / FUP / KIA / POP /	Width (in): 2 3/8
Ceiling Thickness (mm): 10 / 12.5 / 15 / 25 Ceiling Thickness (in): 3/8 or 1/2 or 9/16 or 1 Weight (kg): 0.081 Weight (lbs): 0.18 Fixture Finish: SSR / BKV / CWI / CRY / HAB / LAG / UFT / ITA / RUA / RUR / MIC / FTG / MYG / TWT / LOD / PUS / FRO / FUP / KIA / POP /	Height (mm): 30
Ceiling Thickness (in): 3/8 or 1/2 or 9/16 or 1 Weight (kg): 0.081 Weight (lbs): 0.18 Fixture Finish: SSR / BKV / CWI / CRY / HAB / LAG / UFT / ITA / RUA / RUR / MIC / FTG / MYG / TWT / LOD / PUS / FRO / FUP / KIA / POP /	Height (in): $1\frac{3}{16}$
Weight (kg): 0.081 Weight (lbs): 0.18 Fixture Finish: SSR / BKV / CWI / CRY / HAB / LAG / UFT / ITA / RUA / RUR / MIC / FTG / MYG / TWT / LOD / PUS / FRO / FUP / KIA / POP /	Ceiling Thickness (mm): 10 / 12.5 / 15 / 25
Weight (lbs): 0.18 Fixture Finish: SSR / BKV / CWI / CRY / HAB / LAG / UFT / ITA / RUA / RUR / MIC / FTG / MYG / TWT / LOD / PUS / FRO / FUP / KIA / POP /	Ceiling Thickness (in): 3/8 or 1/2 or 9/16 or 1
Fixture Finish: SSR / BKV / CWI / CRY / HAB / LAG / UFT / ITA / RUA / RUR / MIC / FTG / MYG / TWT / LOD / PUS / FRO / FUP / KIA / POP /	Weight (kg): 0.081
RUR / MIC / FTG / MYG / TWT / LOD / PUS / FRO / FUP / KIA / POP /	Weight (lbs): 0.18
	RUR / MIC / FTG / MYG / TWT / LOD / PUS / FRO / FUP / KIA / POP /


ROR

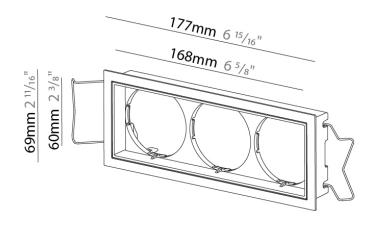
Holder Finish: WHI / BLK Fixture Material: Aluminum

Cut-out Measurements: 170mm / 6 11/16" x 62mm / 2 7/16"

RATINGS AND CERTIFICATIONS

Certified By: CSA Certified to UL and CSA Standards











ROJECT
YPE
IOTES
QUANTITY
DATE

A380155-

DESCRIPTION

Magiq Pro - Recessing Frame - 222mm x 60mm

GENERAL

Series: Magiq Pro	
Subseries: Magiq Pro	
Brand: Prolicht	
Division: Architectural	
Mounting Type: Recessed	
Mounting Location: Ceiling	
Subcategory: Modular	

Brand: Prolicht
Division: Architectural
Mounting Type: Recessed
Mounting Location: Ceiling
Subcategory: Modular
PHYSICAL
Shape: Square
Length (mm): 222
Length (in): 8 ³ / ₄
Width (mm): 60
Width (in): 2 ³ / ₈
Height (mm): 30
Height (in): 1 ³ / ₁₆
Ceiling Thickness (mm): 10 / 12.5 / 15 / 25
Ceiling Thickness (in): 3/8 or 1/2 or 9/16 or 1
Weight (kg): 0.081
Weight (lbs): 0.18
Fixture Finish: SSR / BKV / CWI / CRY / HAB / LAG / UFT / ITA / RUA / RUR / MIC / FTG / MYG / TWT / LOD / PUS / FRO / FUP / KIA / POP / BLS / SPG / MEY / GOH / GUM / CHC / COM / ABZ / JAG / OBR / MOS /

ROR Holder Finish: WHI / BLK

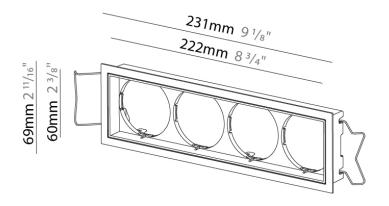
Fixture Material: Aluminum

Cut-out Measurements: 224mm / 8 13/16" x 62mm / 2 7/16"

RATINGS AND CERTIFICATIONS

Certified By: CSA Certified to UL and CSA Standards











DESCRIPTION

DPH0160SETHT

Hatch - XTC16-0350P-UNV-I - Phase Dimming @120Vac only - Dim-to-Off - 3.5-16W - 175-350mA - 120-277Vac - LED power supply -Used with ENCP5 -Available with IP68-Outdoor Rated - ENCP20, ENCP22

GENERAL

Division: Architectural : Components : LED Drivers

PHYSICAL

Length (mm): 85.4Length (in): $3^{23}/_{64}$ Width (mm): 41.9Width (in): $1^{21}/_{32}$ Height (mm): 25.6Height (in): $1^{1}/_{64}$ Fixture Material: Plastic

ELECTRICAL
Lamp Type: LED
Input Wattage (W): 19
Total Output Wattage (W): 3.5-16
Dimming: Phase Dimming (120Vac Only)
Driver Type: Constant Current - Universal
Driver Class: Class 2
Input Voltage (V): 120 - 277
Constant Current (MA): 175-350
Constant Voltage (V): 20-46
Upon Request: Phase dimming @120Vac only


LED


Efficiency (%): >85%

RATINGS AND CERTIFICATIONS

Certified By: UR Listed

IP rating: Dry / Damp









DVO0160SETHR

DESCRIPTION

Hatch - XRC16-0350Z-UNV-I - 0-10Vdc Dimming - 175-350mA -4.2-16W - 120-277Vac - LED power supply -Used with ENCP5 -Available with IP68-Outdoor Rated -ENCP20, ENCP22

PHYSICAL


Length (mm): 101.6 Length (in): 4 Width (mm): 48.3 Width (in): 1 29/32 Height (mm): 33.1 Height (in): 1 19/64 Weight (kg): 0.26 Weight (lbs): 0.57

Fixture Material: Plastic **ELECTRICAL** Lamp Type: LED Input Wattage (W): 19 Total Output Wattage (W): 4.2-16 Dimming: 0-10V Dimming Driver Type: Constant Current - Universal Driver Class: Class 2 Input Voltage (V): 120 - 277 Constant Current (MA): 175-350 Constant Voltage (V): 24-46

RATINGS AND CERTIFICATIONS

Certified By: UR Listed IP rating: Dry / Damp

PROJECT TYPE NOTES QUANTITY DATE







PROJECT TYPE NOTES QUANTITY DATE

ENCP4

DESCRIPTION

Empty Metal Enclosure for Driver - IP20 - Indoor Rated

GENERAL

Division: Architectural

PHYSICAL

Shape: Rectangle

Length (mm): 92

Length (in): 3 $\frac{5}{8}$

Width (mm): 68

Width (in): 2 11/16


Height (mm): 40

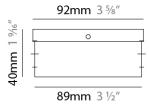
Height (in): 1 $\%_{16}$

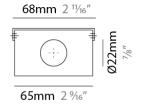
Screws: A4 stainless steel

Fixture Material: Metal

RATINGS AND CERTIFICATIONS











PROJECT TYPE NOTES QUANTITY DATE

ENCP5

DESCRIPTION

Empty Metal Enclosure for Driver - IP20 - Indoor Rated

GENERAL

Division: Architectural

PHYSICAL

Shape: Rectangle

Length (mm): 191

Length (in): 7 1/2

Width (mm): 55

Width (in): $2\frac{3}{16}$

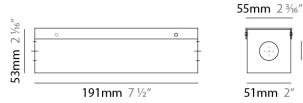
Height (mm): 54

Height (in): 2 1/8

Fixture Material: Metal

RATINGS AND CERTIFICATIONS









PROJECT		
ТҮРЕ		
NOTES		
QUANTITY		
DATE		

LEGEND

100				0.00	1 1 1 5 1 1 1 1 1 1 1 1 1 1 1 1 1 1 1 1
<u></u>	floor-mounted	¥	pivotable	*	special LED (upon request) RGB, RGBW, tunable, gold+, meat+, art+, fashion+
7	wall and ceiling: recessed and surface mounted	C	rotating	0	warm dim / natural dimming LED
\uparrow	ceiling-mounted and wall-mounted	Œ	illuminate tilted	0	rechargeable battery powered
\rightarrow	wall-mounted	I	color of suspension cable	THESE	fixture with natural vivid LED (upon request)
Y	omni-directional light distribution	1	length of suspension cable	CRI	color rendering index
À	direct light distribution	Δ	reflector degree selection	(K)	color temperature
X	direct/indirect light distribution	s s	super spot	LM	lumen (luminous flux)
Y	indirect light distribution	*	lens	₩	efficacy (lumens per watt)
	asymmetric light distribution	8	lens pack	UGR	Unified Glare Rating (UGR) range from 5-40
$\overline{\Lambda}$	aura light distribution	0	shine ring	*	marine grade (AISI 316 stainless steel)
R	round wall or ceiling cut-out	\odot	integrated shine ring with diffuser	30	walk on
\Box	square wall or ceiling cut-out		free individual colors 01-29	②	drive on
4	the supplied jig specifies the cutout dimensions	Ċ	individual colors: 00 (free of charge), 01-25 (extra charge)	DSC	Dark Sky Compliance
□ ←,→	minimum distance (meters) lamp - object	♦	luminaire part to be colored (F1)	Ġ	Americans with Disabilities Act (less than 4" off the wall located between 27"-84" from floor)
$\hat{\pm}$	recessed depth		luminaire part to be colored (F2)		lamp protected against explosion
<u></u>	ceiling thickness in mm		luminaire part to be colored (F3)		blown glass using traditional methods by master glass blower
1	ceiling thickness selection		luminaire part to be colored (F4)	()	acoustic material
	dimmable DP (phase), DV (0-10V), DD (dali), DS (step-dim)	•	luminaire part to be colored (F5)		protection class I, protection insulation
	included or excluded LED driver/transformer/ control gear	•	color of 3-circuit adaptor		protection class II, protection insulation
8	separately switchable	\odot	indirect diffuser		ETL Certified to UL and CSA Standards
•	sensor	0	direct diffuser	c (Մ) us	UL Certified to UL and CSA Standards
	remote control	1	ball-proof (upon request)	®	CSA Certified to UL and CSA Standards
9	available upon request	O	accessory	(Z)	Certified for North American Standards

IP RATING

IP20	protected against ingress of solid bodies greater than 12.5mm (finger)
IP33	protected against ingress of solid bodies greater than 2.5mm protected against sprays of water up to 60 degrees from the vertical (rain)
IP40	protected against ingress of solid bodies greater than 1mm (wire) no protection against the ingress of moisture
IP43	protected against ingress of solid bodies greater than 1mm (wire) protected against sprays of water up to 60 degrees from the vertical (rain)
IP44	protected against ingress of solid bodies greater than 1mm (wire) protected against water splashed from all directions
IP54	protected against limited ingress of dust (wet rooms/covered outdoor areas) protected against water splashed from all directions
IP65	protected against ingress of dust protected against jets of water
IP66	protected against ingress of dust protected against powerful jets of water or heavy seas
IP67	protected against ingress of dust protected against immersion of water between 15cm - 1m for 30 minutes
IP68	protected against ingress of dust protected against immersion of water under pressure for long periods

IK RATING

above the surface)

IK02	above the surface)
IK03	protected against 0.35 joules impact (equivalent to 0.25kg mass dropped from 140mm above the surface)
IK04	protected against 0.5 joules impact (equivalent to 0.25kg mass dropped from 200mm above the surface)
IK05	protected against 0.7 joules impact (equivalent to 0.25kg mass dropped from 280mm above the surface)
1K06	protected against 1 joules impact (equivalent to 0.25kg mass dropped from 400mm above the surface)
IK07	protected against 2 joules impact (equivalent to 0.5kg mass dropped from 400mm above the surface) $$
IK08	protected against 5 joules impact (equivalent to 1.7kg mass dropped from 300mm above the surface)
IK09	protected against 10 joules impact (equivalent to 5.0kg mass dropped from 200mm above the surface)

protected against 20 joules impact (equivalent to 5.0kg mass dropped from 400mm above the surface)

protected against 0.14 joules impact (equivalent to 0.25kg mass dropped from 56mm

protected against 0.2 joules impact (equivalent to 0.25kg mass dropped from 80mm